

ANNUAL REPORT + STATEMENT OF ACCOUNTS 2007-2008

New Zealand Water Polo Association is proudly supported by the following organisations:



















CONTENTS

NZ Water Polo 2007/08	3
Award Holders of NZ Water Polo	
High Performance Appointments	
Chairman's Report	
Chief Executive and Staff Report	
Statement of Financial Performance	
Statement of Movements in Equity	
Statement of Financial Position	
Notes to the Financial Statements	
Auditor's Report	
Registrations 2007/08	
International Results	
National Championship Results	
Trophy Holders	



NEW ZEALAND WATER POLO ~ 2007-08

PATRON	Stephen Tindall
CHAIRMAN	Rob Borgers
BOARD OF DIRECTORS	Chris Hayward
	Doug Campbell
	Matt Prichard
	Anne McKaskill
	Kate Sadleir
	Kevin Cox
	Keith Brodie
	Lousie Egerton
CHIEF EXECUTIVE	Nick Cowan
OPERATIONS DIRECTOR	Eelco Uri
COACHING DIRECTOR	Paul Monney
COMMERCIAL MANAGER	Stephen Dally
OFFICE MANAGER	Pamela Scheirlinck
ADMINISTRATION ASSISTANT	Dana Harvey (from Oct 07)
FLIPPA BALL AUCKLAND AREA MANAGER	Desiree Prendergast (from Mar 08)
COACHFORCE WATER POLO	Sarah Jenner
PRINCIPAL ADDRESS	Sovereign Sports Super Centre
	17 Antares Place
	Mairangi Bay
POSTAL ADDRESS	PO Box 302 145
	North Harbour
	Auckland
BANK	Bank of New Zealand
	Rotorua Branch
AUDITORS	Prince & Partners

AWARD HOLDERS OF N.Z. WATER POLO

LIFE MEMBERS	W H Dyson	
	J de Haan	
	J Mazzoleni	
	G Knights	
	C Hayward 2002	
	E Burman 2006	
HONOURS AWARDS	G Knights	
	C Hayward 1998	
	C Hesketh 1998	
	E Burman 2001	
	D Campbell 2002	
SERVICE AWARDS	S Barrett	E Burman 1998
	A Carter	l Ansell 1998
	G Doherty	K Williams 1998
	E Jackson	A Gibson 2000
	K Mark	S Knights 2001
	G Smeith	G Benge 2001
	P Walls	G Williams 2002
	J Harvey	M Richards 2002
	A Gibson	K Goldsworthy 2005
		G Campbell 2006
		L Percy 2007

HIGH PERFORMANCE APPOINTMENTS

MEN'S PROGRAMME	Convenor: Senior Men's Coach: Junior Men's Coach: Schoolboy's Coach: Cadets Coach:	Chris Hayward Jason Hunt Asst: Brett Adams Kurt Goldsworthy Asst: Johnathon Ware Johnathon Ware Michael Brooks Asst: Eamon Lui (first part 2007) Eamon Lui Asst: Ben Aye (1st part 2008)
WOMEN'S PROGRAMME	Convenor: Senior Women: Junior Women: School Girls: Cadets Coach:	Sharon Geary Paul Monney (until June 2007) Asst: Fraser Bickley Davor Carevic Fraser Bickley Asst: Paul Monney Steve Knights Asst: Sarah Chambers-Goffe Richard Claridge

CHAIRMAN'S REPORT

Rob Borgers —

As Chairman of the NZWP Board for the year 2007/2008 it gives me great pleasure to provide this report from a board perspective.

My emphasis in this report is as an overview of the Board's activity as well as reflecting on our goals and strategic initiatives.

Firstly, I would like to recognise the efforts of my colleagues on the Board. Each has bought a skill and competence, which has ensured our ability to capture a broad range of ideas in determining the way forward. We have worked well together and always ensure we do use each other's best skills for the benefit of the sport.

Anne McKaskill continues to contribute a substantial amount of personal time and energy in developing a unique administrative system for our sport. Our website is well regarded within the sports sector yet we recognise we have only just begun. We have a great tool in our website and are fortunate that Anne and her team continue to expand our resource in this area. We look forward to driving this valuable asset for the sport in all the ways it should.

To our new board member Kevin, and our co-opted members Keith and Louise, your input has been fantastic. You have brought refreshing new skills to the board at a time when we are ready to move again into areas of growth.

Chris, Doug & Matt, thank you for your input this year. Your continued support, guidance and input are valued. You have been part of a great period of achievement; it is fantastic to have you on board for the next phase as well.

PARTICIPATION

We continue to grow which is a great achievement for any sport. We should be proud that each year we take our participation to a new level. We are not advancing as quickly as we had set out in our strategic plan, this is our challenge.

Our participation goals can be achieved and our enhanced Flippa Ball programme is vital to this success. Our senior numbers of 233 hold us in good stead but we hope to keep growing these as we develop more and new facilities.

Our Flippa Ball numbers sit at 12,397 and we look forward to an explosion of numbers in the coming year/year. The development of the talent, which we should uncover, will then be our next challenge in progressing the game to the highest level in New Zealand.

HIGH PERFORMANCE

Once again some of our achievements show we can foot it on the world stage: Junior Women: 7th FINA Junior World Championships - 8th of 15 teams Junior Men: 14th FINA Junior World Championships - 17th of 24 teams

U15 Girls: Trans Tasman Shield Series - won both years 2007 and 2008 U15 Boys: Trans Tasman Shield Series - won both years 2007 and 2008

Perhaps our biggest challenge as a sport is just in front of us. To perform on the world stage we now need to look inward at our HP structure and look to take on the expertise we need to ensure we can perform at this level. We are a sport, which has the ability to bat above its weight. However, if we are to achieve our high performance goals we must improve our collective efforts and have a determined focus. The board and management are committed to finding solutions that will drive our HP to a new height on the world stage across all genders and age groups.

FINANCIAL SUSTAINABILITY

This year's result shows we must remain focused on our sustainability. We are well positioned and have a strong platform from which to move forward with confidence. We ended the financial year with a small deficit and need to remain focused on generating income that can be reinvested in the sports ongoing development.

Our not for profit focus does not mean not commercial, every dollar of surplus is reinvested in some way into the sport. We are at a very exciting stage and our revamped Flippa Ball programme will take us into new territory.

To Nick and his team – I would like to thank you for continuing to strive to make our sport, "The Aquatic Sport of Choice". We missed some targets this year, but together we have taken some decisive action to ensure we remain focused on achieving our outcomes.

We believe we are well placed to making our goals a reality over the next 12-18 months.

To our stakeholder's we thank you. In particular our thanks goes to SPARC for the investment of both time and resource into our sport, we really appreciate the developing relationship and look forward to growing with your continued assistance.

Naturally our sponsors are an important component of what we are trying to deliver to the sport. We all genuinely appreciate your ongoing support and financial contribution to our sport. Thank you.

To Stephen and Margaret Tindall. You have taken us off the kitchen table and for that the sport will be forever grateful. Your financial and management guidance over the last five years has been amazing and without precedent in our sport. I hope we continue to deliver results that reflect your vision for Water Polo in New Zealand.

Finally to all the volunteers who spend the hour's necessary to "make things happen" poolside, travel wise, coaching, refereeing, administering and funding, you are the backbone of our wonderful sport. Thank you for your contributions. Each one of you is as important as the next.

Thank you one and all for the fun and focus you contribute to our game.

Robert K Borgers Chairman – NZWP – 2007

CHIEF EXECUTIVE AND STAFF REPORT

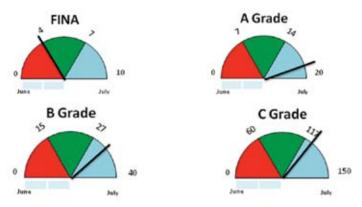
Nick Cowan —

We can be very proud to be the sport that we are as New Zealand Water Polo. Together as a community, the sport of Water Polo has built itself up to be of real impact in the New Zealand sport sector. We are well structured and have great volunteer and staff passion to take us forward to the bold yet realistic goals we have set for ourselves. The challenge lies in front of us but as a sport if we remain resolved and united on positively driving our sport forward we are well positioned to move forward more quickly than ever before.

This year has seen some great progress in areas and also some genuine challenges for us. Certainly when you look at our strategic plan and business plans we have moved quickly as a sport. Some areas require a refresh and rethink to move us forward in the same fashion. In some of our business areas as a sport we require much effort to improve our quality and perform on the world stage. We intend to drive this area more assertively going forward.

Perhaps of most satisfaction for the year is the level of investment made towards NZWP and the confidence our stakeholders have is us as an organisation. A careful review of our balance sheet confirms this confidence and indicates just how well we are placed to move forward.

OPERATION - REFEREE DEVELOPMENT



Overview

Referee Development (together with Coach Development) is essential to support our goals for increased participation and achievement in the high performance end of our sport. (Strategy 2007)

The goals set for 2007-2008 regarding Referee Development are:

• To dramatically increase the base number of referees in the sport whilst retaining the high professional standards we currently enjoy at the top end. This will be done through a high quality Referee Development Programme featuring quality resources, sustainable recruitment and retention strategies.

SUMMARY OF STRATEGIC PLAN TARGET:

	FINA	A Grade	B Grade	C Grade	Flippa Ball
2007/8	7	14	27	117	102

Note: there currently is no established/recognised Flippa Ball Referee Programme, which means the 102 is not a 'registered' number as such and the number 0 is entered. It has to be pointed out that there is no shortage of Flippa Ball referees).

As can be seen all target numbers have been met, except the number of FINA Referees.

EXPLANATION:

*FINA Referees will be known in January of each year as the FINA list is per calendar year, not per financial year. Our target should be to have out 7 spots on the FINA list filled at all times.

Currently NZWP has got 4 FINA accredited referees (this means on the 2008 FINA list): Liz Burman, Steve Knights, Doug Campbell and John Waldow.

Cory Williams did not attend an official FINA Referee School in 2007 and could therefore not be nominated for the 2008 list. Cory has attended a FINA Referee School in Sydney last April (together with Matt Selkirk) and will be eligible for nomination for the 2009 list.

Boris Kipnis has reached the age of 55, which means he can no longer be nominated. Boris is now A Grade.

For the 2009 list NZWP currently will have the possibility of nominating the following referees:

Burman, Knights, Waldow, Williams, Selkirk and Brooks. Doug Campbell needs to attend a FINA Referee School in 2008 to be eligible for the 2009 list.

Key Issues

- Low number of (high) quality opportunities (games) to develop the standard of our referees.
- Most of our referees are involved in other areas of our sport such as coaching, playing, administration etc. Often we see that they do all of the above! This means that people have different hats and responsibilities within our sport and do not see themselves as referees only. This means they do not (cannot) put all their effort in one activity, which compromises quality and 'feeds' issues such as objectivity. Example: Steve Knights coaches North Harbour senior women, is a FINA referee, recently elected as North Harbour Chairman and also coaches the NZ Schoolgirls...
- Because almost all referees are involved in other areas of our sport, we struggle with appointments for games.
- Local/regional development is difficult because of this lack of experienced/knowledgeable referees and the involvement of these experienced referees in other areas of our sport.

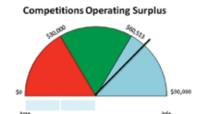
Key Achievements and Opportunities

- A new education pathway has been drafted which will now include an Introduction Course Water Polo Referee, a Water Polo Official Course (time keeping, secretary and goal judging), a Flippa Ball Referee Certificate and Referee Clinics/Technical Meetings.
- The course materials have been reviewed and new courses have been drafted.
- DVD resource development started.
- Pocket rulebook printing process started.
- Two referees attended FINA Referee School in Sydney (Cory Williams and Matt Selkirk).
- Steve Knights selected as neutral referee for Beijing Olympics
- NZWP now has a professional referee walkway, which was used for first time at Pan Pacs and a great success for both referees and commercial activities.

Moving Forward

- Finalising drafts of course material.
- Production of DVD resource.
- Implementation of new formal Referee Education Programme.
- Establishing Mentor and Appraisal Programme.

COMPETITIONS



Overview

Our domestic competitions promote participation and high performance. NZWP has a deliberate strategy of generating a modest surplus from these competitions as a funding source for other areas of spending.

Simultaneously we will increase the quality of our current national championship events and look to introduce new competition opportunities as they are identified.

Hosting a major international competition at every two years is seen as a core opportunity to display world class water polo to the NZ public and give our high performance players the opportunity of representing their country at home. (Strategy 2007)

SUMMARY OF STRATEGIC PLAN TARGET:

Competition	S	J	U18	U16	U14	SB	SG	MNL	WNL	PP	SX	Surplus
2007/8	2	1	1	2	1	2	2	1	1	1	1	\$55,000
Realised	2	1	1	2	2	2	2	1	1	1	0	\$63,130

In 2008 the U20 (Junior) competition was intergrated within the Pan Pac tournament and there was no Southern Cross Cup (SX).

A division 2 U14 championship was organised in Hamilton and a great success.

Key Issues

- Huge overlap of age groups, particularly in the women's programme, we have U14 players representing U14, U16, U18 and U20 (there was even an U14 player registered in a National League team!...).
- Referees that are coaching, and sometimes playing as well, (see Referee Development Report), with all consequences mentioned.
- Quality of referees.
- Facilities that are not confirm FINA rules.
- Large difference between standard/level/quality of participating teams and coaches.

- If we talk about high performance (international benchmark), the standard/level of our competitions is very (too) low.
- Not enough competition (games) through the year for specific age groups. Players are not playing water polo all year round and the ones that do are representing several age groups (which is not ideal).
- Clubs lack professionalism (especially at high level/image competitions such as National League and Pan Pacs). Presentation and thus promotion of our sport is far from what is needed to raise our profile.

Key Achievements and Opportunities

- NZWP presence at competitions with a direct impact on organisation and referee/coaching development: 'raising the bar'.
- National League Handbook completed.
- Event Manual drafted.
- National League Logo designed.
- National League Posters designed and distributed.
- Newspaper advertisement National League in Sunday press.
- Professional NZWP signage at competitions.
- Referee walkway which benefits referees (and thus quality of competitions in many ways), commercial opportunities and general image of our sport.
- Established team and dress protocols for National Championships.
- Won the bid to host the 2010 World Womens Cup.

Moving Forward

- Obtained good insight in competitions calendar, and thus able to:
- Review national calendar and competition formats with possible extensions/additions.
- Establish calendar with clear pathways to international competitions/level.
- Establish National Competitions Handbook with specific appendices for all competitions.
- Develop strategies for quality control and increasing media presence, attendance, presentation and income (commercial).

CLUB DEVELOPMENT

Overview

Improving the quality of our existing clubs and working to support the introduction of more water polo clubs in New Zealand is a key focus. The opportunity exists to create an on-line tool, the 'club-in-a-box', which will provide solutions and strategies for successfully operating or creating a water polo club. While providing the very best support we can for our existing clubs, our objective is to kick-start and support one new club in each financial year. (Strategy 2007)

SUMMARY OF STRATEGIC TARGETS:

2007/8	Develop 'club-in-a-box' resource kit.	
	Undertake a club 'structural' audit including constatus, etc.	ommittee detail, financial position, pool space use, development
	New Club	Target Regions
2007/8	1	Taupo / South Auckland

As NZWP has developed an excellent relation- and partnership with SPARC, we have used their experience and resources to kick-off our Club Development activities. NZWP now has a Club Development section on the website where we give information and the SPARC links for starting and running a club.

We will develop more water polo specific Club Development resources in the future which will be added to the website and which will have to be based on NZWP Strategy and Business Plan. Ideally Clubs are working on the same 'business units' as NZWP, only on a smaller scale.

The workshop that was run in Wellington last year should be used as a template and further developed which can then be used 'in the field'.

The 'structural' club audit has been done and needs to be investigated further to ensure we give assistance where needed. We are still chasing a few clubs who haven't returned the survey.

There has been no new club formed in the last year. Palmerston North however is looking very promising and a lot of progression has been made in the past few months and the expectation is that a new club in this region will be formed within a few months.

Key Issues

- The biggest issue I have in this area is that it is difficult to get responses on things like the survey, as the people who are responsible and willing to invest their time and effort are involved and caught up in a lot of other activities within their club.
- Club Development is a very time consuming activity and within the office I have struggled to commit time and effort to it. With Dana on board I am convinced we will make a lot of progression in this particular area. The ideas are there, we just need to execute them!

Key Achievements and Opportunities

- SPARC relation- and partnership.
- Website content: Club Development section.
- Event Manual drafted.
- Palmerston North club to be formed.
- National League Handbook will assist the clubs in their development.
- Club Survey.

Moving Forward

- Collate and investigate Club Survey data.
- Expand website content with WP specific information.
- Design Club Development Workshop based on Wellington model and NZWP. Strategy and Business Plan.
- Design Club Recognition/Award Program.

FACILITIES DEVELOPMENT

Overview

We believe that the shortage of appropriate deepwater facilities is the single biggest impediment to achieving the three strategic goals. Accordingly, we've made facilities development and gaining access to appropriate facilities a high priority.

The Pool in a Box document has been created and has to be marketed proactively.

NZWP advocates the need for new pools, regardless whether the PiaB concept is appropriate or used.

We also want to work directly with clubs in identifying opportunities for greater access to existing suitable pool space. (Strategy 2007)

SUMMARY OF STRATEGIC PLAN TARGETS:

- Complete an audit of club pool use and costs
- Two new deep water facilities

The audit of club pool use and costs was included as part of the Club Survey.

The target of two new deep water facilities has been partially achieved. A new deep water pool will open in Christchurch to my knowledge. We can only try and influence facility development, unless we build our own facilities. Things look (very) positive though, with projects (and NZWP involvement) in: Cambridge, Bucklands Beach, SilverStream, Albany, Timaru, Kapiti Coast, Papakura, Tauranga and North Shore at MISH.

Key Issues

- NZWP can only try and influence, we are not actually building facilities ourselves (yet!) and are thus reliant on other institutions to reach our target of two new deep water facilities a year and have access to these facilities.
- Pool in a Box concept possibly out of date.

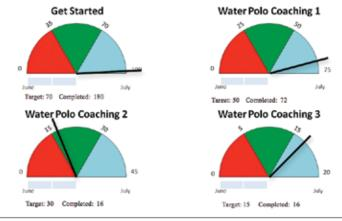
Key Achievements and Opportunities

- Participation in pilot Facility Audit by SPARC in Wellington region. Possibly this audit will be reproduced nationwide.
- Involvement in above mentioned projects.

Moving Forward

- · Refresh the Pool in a Box concept.
- General case studies of pool usage and income (water polo specific) based on Tauranga document, but more extensive and including an hourly break down of (possible) water polo activities.

COACH DEVELOPMENT



Overview

The main focus this year has been to update the coach development structure to align it with SPARC's Coach Development Framework. The biggest change required was to change the content of the courses to be athlete-centred rather than pitched at the level of the coach as per the previous structure. Essentially this means that each of the courses reflects the development stage of the athlete being coached both in sport specific information ('what' to coach) and generic developmental information ('how' to coach).

The new coach development structure (as directed by the Coaching Advisory in consultation with SPARC's coaching manager) required the development of an induction module ("Get Started") for all communities and changes to the content of previous levels to reflect the needs of the existing coaching communities. As a result, Level One and Two has been replaced by Water Polo Coaching One (for coaches of Early Teenage athletes), Water Polo Coaching Two (for coaches of Late Teenage athletes) with Water Polo Coaching Three still aimed at our high performance and senior team coaches.

Key Coach Development Achievements

The most important achievement in coach development this year has been the alignment of the formal development programme with SPARC's framework, reflecting the philosophy and principles of their NZ Coaching Strategy. This has tied water polo in with a number of other leading sports working together to offer coach development of generic principles both within their development programmes and through use of the Regional Sports Trusts. It will allow cross-referencing of development aspects across a range of sports (and from tertiary institutions) and will offer coaches further development opportunities from external sources that will be relevant to the objectives and principles of our own programme by meeting common learning objectives.

The biggest success for coach development this year has undoubtedly been the popularity of the 'Get Started' coaching induction course, attended by more than 180 coaches throughout the country.

Sport BOP appointed our sports' first CoachForce Officer (Water Polo), Sarah Jenner, based at Sport BOP in Tauranga and managed by NZWPA. The coaching support that this has allowed the BOP area has already seen huge benefits and allowed fast growth in both coaching and generally in water polo throughout the area. Discussions in regards to eligibility have been held with other areas and we would hope to have at least one further CoachForce Officer within the next year.

We also enjoyed the visit of world class international coach Erkin Shagaev. Erkin conducted an intensive three-day coaching course to our high performance coaches and offered a great deal of knowledge and insight to those who attended.

Significant Coach Development Issues

The biggest issue facing coach development is still the low numbers of those who consider themselves water polo coaches. Most of our coaches are primarily players who coach to help out their club or school, or teachers who are appointed 'teacherin-charge' of water polo but have no interest in developing as coaches. This can make it difficult to attract coaches to formal education courses as they are not motivated to develop their skills any further, not seeing a future in coaching. Furthermore, the high turn-over rate of these coaches significantly impacts player development as so few players are exposed to experienced coaches at an early age.

At the other end of the scale there is a perceived lack of opportunity for coaches wanting to develop to high performance water polo. The sport is very school-based, with most clubs only offering under 20 and senior water polo with one team in each gender, limiting coaching opportunities for coaches who see themselves advancing beyond age group water polo. Club teams are unable to accommodate all potential players due to lack of water space meaning fewer teams and fewer high-end coaching positions.

Regional development has been difficult to implement due to a lack of experienced/knowledgeable coaches that could assist with leading development in some areas. I hope that specific coaching plans for these areas will assist with strategic direction for future development.

There may also be some issues in regards to accreditation/RPL for our formal coach education. A lot of our coaches have been through the Level One course and received accreditation. However they should be encouraged to attend Water Polo Coaching One as the format has been restructured and the content changed, with the new athlete-centred emphasis which will benefit the development of our athletes. They would also need to have met the new learning objectives to have their qualification accepted by other sports/institutions.

It was also disappointing to lose the support of the Prime Minister's Scholarship (for both players and coaches) this year after SPARC changed the eligibility criteria, effectively only offering the scholarships to high performance sports.

Key Strategic Plans for the Future

Having implemented the formal coach education programme, this year more focus will be on developing informal coach development programmes such as mentoring, peer appraisal, professional development, generic coaching methodology, etc.

We are also running development initiatives which include intensive coach, referee and player development 'camps.' I envisage this initiative being a highly effective vehicle for water polo development in communities outside of our main centres, particularly for coach development. As with most water polo initiatives we are facing the barrier of access to significant amounts of pool space to run the development.

There will be a larger focus on regional coach development. The formal coach education programme is a good entry into regional coach education delivery but the development of regional coach plans will help to focus development specifically where there is the most need in various areas. Alongside this we will be working to increase the number of facilitators able to deliver coach development so that we can begin to move toward a more regional approach to delivery.

The work with Coaching Directors of other sports and Regional Sports Trusts will continue, contributing to a national coach development programme which benefits all sports. Presently I am leading the 'Service Directory' project to facilitate resource sharing, identify support opportunities for coaches, standardise language across all coaching communities and encourage alignment of learning outcomes throughout the sports industry.

There will be a push to have more water polo CoachForce Officers appointed in regions where they can have a great impact. I believe the success in BOP will improve our chances of success in other areas and I have already approached some regional sports trusts and received some interest. This is an ideal opportunity to not only encourage regional coach development and delivery but also be a visible resource that can increase coach recognition, status and quality.

Summary

New Zealand Water Polo now has a formal coach education programme that is aligned to SPARC's Coach Development Framework and supports the philosophy and principles of the New Zealand Coaching Strategy. Over the next 12 months we will give as many coaches access to this programme as possible. We can now develop an informal coach development programme to run alongside the formal programme which can meet the specific needs of the coaches of the sport.

The NZ Water Polo Coach Development programme is committed to supporting the three objectives of the New Zealand Coaching Strategy to lay the foundations to create a world-class coaching environment – specifically to increase the recognition and status of coaches and to improve the quality of the coach education process, ensuring that coaches have ongoing pathways for further development.

COMMERCIAL

SUSTAINABLE FUNDING

SUSTAINABLE FUNDING FOR 2007/08

Key Issues and Challenges

- Develop new business revenue streams
- Increase commercial business growth and achievement.
- Realise funding targets
- Commercial revenue target not achieved

Key Achievements

- Relationships with new and existing funding agencies managed
 - Gaming and Community Funding. \$539,871
 - SPARC \$357,500
 - Tindall Foundation\$188,750

TOTAL \$1,086,121

- SPARC relationship continues successfully
 - \$357,500 for financial year
 - including \$100,000 new investment into Flippa Ball
- New Partnerships formed with United Containers Limited, Gilpin Travel, Digital Mobile, NZ Mini Bus Rentals and Vodafone

Moving Forward

COMMERCIAL

- Rebrand and refresh commercial strategy
- Strategy for securing national Flippa Ball sponsor
- Develop key revenue source outside Flippa Ball
- High performance fundraising strategy
- Procurement review for 2008-07-25 Refresh merchandise strategy
- Continuing to manage funding partner relationships
- Golf tournament organisation continues
- Continue to develop gaming charity relationships



Department	Surplus	Budget	Variance	
Academy	\$32,307	\$31,000	+\$1,307	
Retail Online sales	\$4,487	\$17,250	-\$12,763	
Facility	-\$344	\$1000	-\$1,344	
Commercial Total	\$36,445	\$49,250	- \$12,805	

Key Issues and Challenges

- Commercial revenue target not achieved
- Maximise online retail sales
 - Emphasis placed on funding and Flippa Ball revenue centres.
 - Online merchandise sales not fully realised against budget
 - * Apparel sold at loss to move stock
 - * \$14,000 stock carried forward from 2006 Pan Pacs

Key Achievements

- Presentation to SPARC on commercial model for Flippa Ball
 - New partnerships formed with : Gilpin Travel including \$20,000 support
 - Digital Mobile 8 free cell phones
 - Vodafone cell phone plans secured
 - Giltrap Holden 6 vehicles leased, 1 loan car free, 4 more vehicles to be leased
 - United Containers storage and transport for referee walkway for two years
 - : NZ Mini Bus rental discounted rentals and 10% return on member generated business

Moving Forward

- Web based commercial plan •
- Secure further sponsors for referees walkway and signage
- Rebrand and refresh commercial strategy
- Strategy for securing national Flippa Ball sponsor
- Develop key revenue source outside Flippa Ball
- High performance fundraising strategy
- Procurement review for 2008-07-25 Refresh merchandise strategy
- Continuing to manage funding partner relationships
- Golf tournament organisation continues
- Continue to develop gaming charity relationships

FLIPPA BALL

Participation	12,397	Surplus	\$98,528
Budget	11,060	Budget	\$103,000
Variance	+1337	Variance	-\$4,472

Key Issues and Challenges

Slow start to Flippa Ball programme with change in staff

Key Achievements

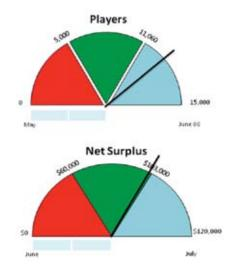
- Foundation in place for full commercial rollout
- Presentation to SPARC on investment into FB
- Auckland Area Manager employed
- Flippa Ball restarted in Hamilton. To operate four terms
- Discussions with possible new LC for Palmerston North
- Participation tournament operated in Northland •
- New Leagues organisation and discussions commenced with:

Kawakawa	Whangarei	Masterton
Palmerston North	Manukau City	Pukekohe
Papakura	Te Awamutu	Whakatane
Glendowie	Wanganui	Taranaki

- Initial discussion with Nelson to bring into NZWP model
- Presenting to Jaws conference in Hamilton
- Solid foundation set for future

Moving Forward

- New Zealand Water competence strategy
- Operation of full commercial programme
- Proposal for sponsorship



MARKETING AND COMMUNICATION

STRATEGIC GOAL:

To provide quality information, resources, and services through a high profile, well managed and effective delivery structure.

Key Issues and Challenges

- Develop right brand image for NZ Water Polo
- Effective communications with all stakeholders
- Create a premium position and value for Flippa Ball refresh the brand
- Integrate new Flippa Ball brand into business

Key Achievements

- Brand Strategy developed for Flippa Ball
- Flippa Ball wish list completed
- Stakeholders survey completed and analysed
- Generic presentation for Flippa Ball developed
- National water competence strategy and strategy for impact of deep water activity

Moving Forward

- Flippa Ball Brand strategy
- Upgrade and develop web based programmes for individual members and clubs
- Increase individual members database on website
- Continue to develop a presentation for Jaws conference
- Sponsorship strategies to be developed for specific sponsors
- Create a marketing and communication plan for the 2010 World Cup

FUNDING

Grants Received: 1 May 07 - 30 June 08

Funding by Organisation	Amount
Cue Sports	
Lion Foundation	
NZ Community Trust	
Oxford Sports Trust	
Pacific Sports & Community Trust	14,125
Pelorus Trust	27,000
Perry Foundation	12,000
Pub Charity	
Scottwood Trust	15,000
South Auckland Charitable Trust	18,900
Southern Trust	250,000
TC Charitable Trust	12,000
The Trusts	13,645
Unison Trust	500
Total Gaming and Community Grants	539,871
SPARC Investment	357,500
Tindall Foundation	188,750
TOTAL	1,086,121

FUNDING BY COST CENTRE

Administration	
Coaching	
Development	9,000
Domestic Competition	
Flippa Ball	141,576
High Performance	
TOTAL	539,871

We have some exiting initiatives moving forward, none more so than our expansion and commercial roll out of our New Zealand Flippa Ball programme. We have high stakeholder confidence and investment into this programme. We are presented with an enormous opportunity in front of us to successfully implement our commercial model. Success in this will truly allow us have self generated income contributing significantly to the operation of the sport. We will become less reliant in our investors and will move quicker in those areas that can take time.

Our operation has the best team to take us forward. With Eelco Uri leading our operation of the sport and the team of staff and volunteer support we are well placed moving into out next growth phase.

Our focus both commercially in Flippa Ball and also operationally in the sport will be to deliver best practice in all that we do. This will be our major focus in the next 12 months. Setting ourselves up to be self reliant with a significant influx of participants into our sport whilst keeping a close eye on performing on the world stage. We have much to do and still can improve. Equally we are in the best possible position ever to achieve the vision "to be the aquatic sport of choice". Our stakeholders have shown their confidence in us; it's our job as a sport together to now have the self belief to move into perhaps our most challenging yet satisfying stage of achievement.

I would like to thank my staff team for your work. It has been a challenging year at times. You have all remained focused on the business at hand and I am very proud to be part of such passion and commitment to delivering the best possible service we can. Thanks Pam, Steve, Eelco, Paul, Desiree, Dana and Sarah.

To my board I thank you for your guidance, mentoring and accountability. It is a pleasure working with you and I am often told how lucky the sport is to have the board it has. Your governance is appreciated and valued. Also to our Chairman Rob Borgers, thank you for your support. Your ability to leave the operation to it yet hold strong accountability works very well. Under your leadership the sport has advanced very quickly. I look forward to working with you on our next challenging phase.

To our sponsors and supporters, your continued support and faith in our organisation is appreciated. Our stakeholders are our most valued asset and we are always grateful for the support.

Special thanks to all our Gaming partners who have all assisted in achieving the great things we have done. Thanks to Southern Trust for your continued support in the sport. To Karen from Southern Trust you have embraced our vision of creating a self reliant sports delivery model. Thanks to you and your trustees and we hope to deliver upon your expectations and create the vision in line with yours. Thanks also to Tony and the team at NZCT for assisting us in the much needed area of development. You are truly making a difference in how we operate.

Thanks to SPARC for your great support and guidance. Your new relationship model works. We are pleased to have the best relationship we have ever had with SPARC and credit must go toward your relationship managers. Particular thanks from NZWP to Paul Heron who has become a true advocate for Water Polo for us into SPARC.

To our volunteers thanks once again, everywhere in the sport we take a step back and wonder where we would be without our volunteers. The team at NZWP office is very appreciative of the volunteers we have and are amazed just how much passion there is out there for Water Polo. Thanks to Sharon our women's programme convenor who continues to go the extra mile for the players of our sport. To Chris Hayward (CH) yet again thank you. Your commitment to the sport is unprecedented and every walk of life in NZWP we realise that we would not be where we were as a sport were it not for your continued volunteer work. CH your support of the sport and guidance for the office is very highly valued. Thank you.

To Stephen and Margret Tindall and the Tindall foundation a very special thanks. You investment toward New Zealand Water Polo has allowed us to achieve much more than we could ever had. It also has allowed us to get set and ready to go again to achieve our vision. We are very fortunate to have had your long term support and look forward to continuing what your support has made possible.

Nick Cowan C.E.O. – NZWP – 2007

ASSOCIATION INC.

STATEMENT OF FINANCIAL PERFORMANCE

For the Period Ended 30 June 2008

	Note	14 Months June 2008	12 Months April 2007
		\$	\$
TOTAL REVENUE		2,597,515	2,206,246
REVENUE CENTRES SURPLUS		198,102	219,812
SERVICE CENTRES SURPLUS / (LOSS)		(409,335)	(358,353)
TINDALL FOUNDATION		188,750	151,000
TOTAL (LOSS) / SURPLUS FOR THE PERIOD	-	(22,481)	12,459
<u>REPRESENTED BY :</u>			
REVENUE CENTRES			
Domestic Competition			
Income		484,066	720,194
Expenses	3	(420,936)	(634,085)
Domestic Competition Surplus	-	63,130	86,109
Flippa Ball			
Income		237,410	172,927
Expenses	3	(138,881)	(73,548)
Flippa Ball Surplus	-	98,527	99,379
Commercial Activities			
Income		136,116	125,320
Expenses	3	(99,671)	(90,997)
Commercial Surplus	-	36,445	34,324
NET REVENUE CENTRES SURPLUS	-	198,102	219,812

STATEMENT OF FINANCIAL PERFORMANCE

For the Period Ended 30 June 2008

SERVICE CENTRES		14 Months June 2008	12 Months April 2007
Development		\$	\$
Income		41,299	3,114
Expenses	3	(42,004)	(8,515)
Development Surplus / (Loss)		(705)	(5,401)
High Performance Teams			
Income		994,288	730,086
Expenses	3	(994,288)	(730,086)
High Performance Surplus / (Loss)			
Coaching Director			
Income		-	-
Expenses	3	-	(3,684)
Coaching Director Surplus / (Loss)		-	(3,684)
Administration			
Income		515,587	303,605
Expenses	3	(924,216)	(652,873)
Administration Surplus / (Loss)		(408,630)	(349,268)
NET SERVICE CENTRES SURPLUS / (LOSS)		(409,335)	(358,353)

The above statement must be read in conjunction with the Auditor's Report and the attached notes on pages 21-25.

STATEMENT OF MOVEMENTS IN EQUITY

For the Period Ended 30 June 2008

	14 Months12 MonthsJune 2008April 2007
Retained Earnings as at 1 st May 2007	\$ \$ 183,953 171,494
Total Net (Loss) / Surplus to 30 th June 2008	(22,481) 12,459
Retained Earnings as at 30 th June 2008	161,472 183,953

The above statement must be read in conjunction with the Auditor's Report and the attached notes on pages 21-25.

STATEMENT OF FINANCIAL POSITION

For the Period Ended 30 June 2008

			30 th June	30 th April
			2008	2007
	Notes	\$	\$	\$
				/
Total Accumulated Funds	9		161,472	183,953
<u>Assets</u>				
Current Assets				
Bank Accounts			598,963	112,254
Stock on hand			6,060	23,592
Debtors : Grants	4		12,583	100,000
Debtors Other		139,135		225,422
Less : Doubtful Debt Provision		(6,317)		(10,214)
Net Debtors Other			132,818	215,208
GST Refund Due			10,346	-
Prepayments	5		25,932	47,938
			786,702	498,992
Fixed Assets	8		13,634	21,439
Total Assets			800,336	520,431

The above statement must be read in conjunction with the Auditor's Report and the attached notes on pages 21-25.

STATEMENT OF FINANCIAL POSITION

For the Period Ended 30 June 2008

			30 th June	30 th April	
			2008	2007	
	Notes	\$	\$	\$	
<u>Liabilities</u>					
Current Liabilities					
Accrued Expenses		32,292		15,979	
Creditors		159,723		114,693	
Fees Received in Advance	7	125,254		173,435	
GST Due		-		5,218	
Referees Fines Fund		1,387		7,060	
GMAC Finance - Vehicle		-		14,079	
Grants Received in Advance	6	320,208		-	
Total Current Liabilities			638,864	330,464	
<u>Term Liabilities</u>					
GMAC Finance - Vehicle		-			
Total Term Liabilities			-	6,014	
Total Liabilities		-	638,864	336,478	
Total Net Assets			161,472	183,953	

Accepted for and signed on behalf of New Zealand Water Polo Association

Chris Hayward, Board.

Dated: 12 August 2008

Nick Cowan, Chief Executive. Dated: 12 August 2008

NOTES TO THE FINANCIAL STATEMENTS FOR THE PERIOD ENDED 30TH JUNE 2008

1) STATEMENT OF ACCOUNTING POLICIES

These financial statements are prepared in accordance with the reporting requirements of the Institute of Chartered Accountants of New Zealand Financial Reporting Standards and the Statements of Standard Accounting Practice.

A) REPORTING ENTITY

The New Zealand Water Polo Association Incorporated is an incorporated society registered under the Incorporated Societies Act 1908.

B) MEASUREMENT BASE

The accounting principles recognised as appropriate for the measurement and reporting earnings and financial position on a historical cost basis are followed by the Association.

C) DIFFERENTIAL REPORTING

The Association qualifies to take advantage of differential reporting exemptions under the following criteria as defined in the Institute of Chartered Accountants of New Zealand Framework for Differential Reporting:

It is not publicly accountable. It does not qualify as large.

The Association has taken full advantage of all differential-reporting exemptions.

D) SPECIFIC ACCOUNTING POLICIES

The following specific accounting policies, which materially affect the measurement of financial results and financial position, have been adopted in the preparation of the financial statements.

Accounts Receivable / Sundry Receivable

Debtors are stated at estimated realisable value after providing against debts where collection is doubtful.

Valuation of Inventories

Inventories are stated at the lower of cost and net realisable value after making due allowance for damaged and obsolete stock.

Goods & Services Tax

These financial statements have been prepared on a GST exclusive basis where all items in the Revenue Accounts have been recorded exclusive of GST as have Stock on Hand and Fixed Assets (used principally for business purposes) in the Statement of Financial Position inclusive of GST.

Fixed Assets

Non-current assets are included at cost less Accumulated Depreciation. Depreciation is calculated using the following rates:

Furniture	15% -50%	D.V.
Vehicle	40%	D.V

E) CHANGES IN ACCOUNTING POLICIES

There have been no changes in Accounting Policies. All policies have been applied on bases consistent with those used in previous years.

2) TAXATION

The Association is not required to pay tax pursuant to section CB 4 (1) (h) of the Income Tax Act 1994.

NOTES TO THE FINANCIAL STATEMENTS FOR THE PERIOD ENDED 30TH JUNE 2008

3) OPERATING SURPLUS

After deducting the following:

	2008	2007	
Audit Fee	6,000	5,600	
Bad and Doubtful Debts	(3,898)	3,898	
Depreciation	7,300	12,701	
Rental	6,749	6,981	

4) GRANTS RECEIVED

Total Revenue include the following grants received during the period:

Donor Institution Cue Sports Lion Foundation NZ Community Trust Oxford Sports Trust Pacific Sports & Community Trust Pelorus Trust Perry Foundation Pub Charity Scottwood Trust South Auckland Charitable Trust Southern Trust TC Charitable Trust The Trusts	2008 8,284 20,000 80,000 33,417 14,125 27,000 12,000 12,000 15,000 18,900 250,000 12,000 13,645
Unison Trust	13,645 500
Total Gaming and Community Grants	539,871
SPARC investment	357,500
Total Grants	897,371

5) PREPAYMENTS

Expenditure made during the period under review, relating to the year ended 30^{th} June 2009.

	2008	2007
Pan Pacs	-	2,720
Southern Cross Accommodation Contras	13,608	37,506
Insurance	-	3,948
Pre-paid Flights	5,565	3,764
U15 Boys Uniform	6,095	-
Schoolgirls Accommodation Deposit	664	-
Total	25,932	47,938

NOTES TO THE FINANCIAL STATEMENTS FOR THE PERIOD ENDED 30TH JUNE 2008

6) GRANTS RECEIVED IN ADVANCE

Grants Received in current year not yet spend:

Grants	2008	2007
Southern Trust	130,354	-
Oxford Sports Trust	11,250	
Pelorus Trust	14,604	-
SPARC	154,000	-
The Trusts	10,000	-
Total	320,208	-

7) FEES RECEIVED IN ADVANCE

Revenue relating to the year ended 30th June 2008 but received during the year under review:

Fees	2008	2007
Cadet Boys Training Camps	-	5,121
Golf Tournament	860	-
Junior Men World Champs	-	10,693
Junior Women World Champs	-	963
National League	-	125,265
Men's Uniform	-	728
Men's High Performance	4,889	3,478
Pan-Pacs	81,751	-
Senior Men Oceania Qualifications	-	5,000
Women's High Performance	14,149	5,191
World League	-	12,302
Women's Junior Nationals	-	4,694
Women's Uniform	1,620	-
Youth Girls Global Champs	21,985	-
Total	125,254	173,435

8) FIXED ASSETS

	<u>Cost</u>	<u>Depn for</u> <u>Year</u>	<u>Accum Depn</u>	<u>Disposal</u>	<u>Net Book</u> <u>Value</u>
30 June 2008 Furniture	2,589	388	563	_	2,026
Software & Equipment	24,475	6,912	12,868	-	11,607
Motor Vehicle	30,222	-	20,366	9,856	-
-	57,286	7,300	33,797	9,856	13,634
30 April 2007					
Furniture	2,330	175	175	-	2,155
Software&Equipment	15,383	5,955	5,955	-	9,428
Motor Vehicle	30,222	6,571	20,366	-	9,856
-	47,935	12,701	26,496	-	21,439

9) ACCUMULATED FUNDS

Consist solely of retained earnings.

10) CAPITAL COMMITMENTS

There was no Capital Expenditure contracted as at 30 June 2008.

NOTES TO THE FINANCIAL STATEMENTS FOR THE PERIOD ENDED 30TH JUNE 2008

11) CONTINGENT LIABILITIES

No contingent liabilities / assets are known to exist at balance date. (2007: \$nil)

12) OPERATING LEASES

2008
54,477
54,587
109,064

13) CHANGE OF FINANCIAL YEAR END

The financial year end was changed from 30 April to 30 June. This resulted in the current reporting period being for 14 months, while the comparative figures are for a period of 12 months.

Prince & Partners

Chartered Accountants

Audit Report

To the Members of the New Zealand Water Polo Association Inc.

We have audited the financial report of the association. The financial report provides information about the past financial performance of the association and its financial position as at 30 June 2008. This information is stated in accordance with the accounting policies set out in the financial statements.

Executives Responsibilities

The Executive is responsible for the preparation of a financial report which fairly reflects the financial position of the association as at 30 June 2008 and the results of operations for the period ended on that date.

Auditor's Responsibilities

It is our responsibility to express an independent opinion on the financial report presented by the Executive and report our opinion to you.

Basis of Opinion

An audit includes examining, on a test basis, evidence relevant to the amounts and disclosures in the financial report. It also includes assessing:

- the significant estimates and judgements made by the Executive in the preparation of the financial report, and
- whether the accounting policies are appropriate to the association's circumstances, consistently applied and adequately disclosed.

We conducted out audit in accordance with New Zealand Auditing Standards except that our work was limited as explained below. We planned and performed our audit so as to obtain all the information and explanations which we considered necessary in order to provide us with sufficient evidence to obtain reasonable assurance that the financial report is free from material misstatements, whether caused by fraud or error. In forming our opinion we also evaluated the overall adequacy of the presentation of information in the financial report.

Other than in our capacity as auditor we have no relationship with or interests in the association

Qualified Opinion

Control over the revenues from cash donations and fundraising prior to being recorded is limited, and there are no practical audit procedures to determine the effect of this limited control.

In this respect alone we have not obtained all the information and explanations that we have required.

In our opinion, except for adjustments that might have been found to be necessary had we been able to obtain sufficient evidence concerning door to door collections, the financial report fairly reflects the results of operations for the period ended on that date.

In our opinion the financial report fairly reflects the financial position of the association as at 30 June 2008.

Our audit report was completed on 12 August 2008 and our qualified opinion is expressed as at that date.

Prine Sarties

PRINCE & PARTNERS Chartered Accountants Auckland

Prince & Partners is an independent member firm of RSM International, an affiliation of independent accounting and consulting firms. Prince & Partners is a member of NZCA Ltd, an association of Independent Chartered Accountants.
 AUCKLAND
 N

 Level 9, Customhouse
 U

 50 Anzac Avenue
 17

 P0 Box 3685
 A

 Auckland 1001
 PI

 New Zealand
 N

 T
 64-9-379 5324
 T

 F
 64-9-307 0778
 F

 NORTH SHORE

 Unit C3

 17 Corinthian Drive

 Albany

 PO Box 300 662

 North Shore

 T

 64-9-414 6262

 F

 64-9-414 6263

EAST TAMAKI 119 Harris Road East Tamaki PO Box 58 677 Greenmount T 64-9-271 4527 F 64-9-271 4937

SOUTH AUCKLAND 1st Floor 37 Elliott Street P0 Box 72 262 Papakura T 64-9-299 6612 F 64-9-299 6533 ASIA GROUP T 64-9-303 4356 or T 64-9-535 2075

E office@prince.co.nz W www.prince.co.nz

REGISTRATIONS 2007-08

			2007	2008		Players				9f	Officials/Other	2	TEAMS	
Centre	Club	Sex		Total	Senior	U20	U18	U16	U14	U12		Intermediate S	Secondary	F/Ball
AUCKLAND	NZWPA		Q	51						51				
	North Harbour	Ŀ	122	104	с	6	29	32	24	7	15			
		Σ	150	156	14	26	43	35	31	7	27			
	Total		272	302	17	35	72	67	55	14	42	~		178
	Marist	ш	144	211	16	24	37	53	64	17	38			
		Σ	164	250	30	23	41	70	58	28	35			
	Total		310	534	46	47	78	123	122	45	73			186
	Waitakere	ш	93	66	പ	6	25	27	24	6	12			
		Σ	118	145	16	10	43	41	25	10	22	10.2		
	Total		216	278	21	19	68	68	49	19	34		1	60
	Mountfort Park	Ŀ	27	73	17	0	9	19	17	14	4		1	
		Σ	27	91	31	1	œ	15	17	19	13			
	Total		54	181	48	1	14	34	34	33	17			-
	Amphibians	Ŀ	20	0	0	0	0	0	0	0	0			
		Σ	27	0	0	0	0	0	0	0	0	2		
	Total		47	0	0	0	0	0	0	0	0			5
Auckland	Total - Final		881	1349	132	102	232	292	260	111	217	76	168	424
											2			
BAY OF PLENTY	Hamilton	Ŀ	65	78	ю	12	14	22	18	6	18	1		
/ WAIKATO	Maikato	Σ	68	65	7	с	15	15	15	10	6			
	Total		133	170	10	15	29	37	33	19	27	13	35	21
	Tauranga	Ŀ	85	87	3	4	20	19	27	14	10			
		Μ	114	91	5	3	14	21	24	24	23			
	Total		199	211	8	7	34	40	51	38	33	23	25	132
	Rotorua	ш	39	18	1	1	4	7	4	1	∞			
		Σ	40	34	1	7	Ŋ	13	7	1	6			
	Total		79	69	2	8	6	20	11	2	17	6	21	56
Bay of Plenty/Waikato Total - Final	kato Total - Final		411	450	20	30	72	97	95	59	77	45	81	209
													1	
CANTERBURY	QEII	Ŀ	50	54	4	11	19	17	ო	0	12	A X		
		Σ	43	61	10	12	14	21	4	0	14	1		
	Nelson		ŝ		;	ŝ	00	Ċ	r	c	ů			36
	lotal		55	141	4	53	55	38	-	D	97	87	ð	95

REGISTRATIONS 2007-08

			2007	2008		Players				Offi	Officials/Other		TEAMS	
Centre	Club	Sex		Total	Senior	U20	U18	U16	U14	U12		Intermediate	Secondary	F/Ball
OTAGO/SOUTHLAND	Otago	LL	22	24	0	0	4	13	9	1	7			
)	Σ	10	29	1	0	m	11	11	с	7			
	Total		32	67	-	0	7	24	17	4	14	12	20	4
	Southland	L	14	115	0	m	14	19	31	48	m	~	1	
		Σ	24	129	1	4	16	26	27	55	7			
	Total		38	254	-	L	30	45	58	103	10	4	9	32
Otago/Southland	Total - Final		67	321	2	7	37	69	75	107	24	26	30	76
WELLINGTON	Harbour City	L	51	40	ω	ω	თ	17	ø	0	9			
		Σ	48	52	11	9	11	16	8	0	15			
	Total		66	113	14	6	20	33	16	0	21			
	Hutt	Ŀ	69	100	∞	10	11	20	25	26	25			
		Σ	94	137	18	∞	18	29	34	30	34			
	Total		163	296	26	18	29	49	59	56	59	0	0	172
	Maranui	LL	56	60	6	14	14	13	10	0	13			
		Σ	67	68	16	13	14	19	9	0	28			
	Total		123	169	25	27	28	32	16	0	41	0	0	68
Wellington	Total - Final		385	578	65	54	77	114	91	56	121	24	19	240
NZWP TOTAL	2007-08 totals			2839	233	216	451	610	528	333	465	123	334	985
	2006-07 totals		1840		106		658		452	394	225	214	336	487
												1		
				54%	120%		94%		17%	-15%	107%	-43%	-6%	102%
	2001-02	1-02	2002-03	e	2003-04	••	2004-05	200	2005-06	2006-07	20	2007-08	% change from	from
													2006-07	10
Club Registrations	12.	1259	1368		1492		1594	18	1816	1834		2839	54%	
Secondary Schools	34	3410	3460		3530		3600	35	3550	3360		2960	-6%	
Primary/Intermediate		1920	1990		2390		2410	23	2310	2140		1190	-43%	
Flippa Ball Leagues		1320	1890		2850		3430	36	3610	4870	-	11428	102%	. 0
Total excluding Open Day		7910	8708		10262		11034	112	11248	12204	-	18417	50%	
Flippa Ball Open Day	۷				2332		3333	26	2605	4399		969	-78%	
Total Including Open Day = Overall Participation	n Day = Overall P;	articipation			12594		14367	135	13853	16603	-	19386	17%	

Note: Flippa Ball teams calculated at 11.60 children per team. All calculations are based on a 14 month period.

INTERNATIONAL RESULTS - WOMEN

NEW ZEALAND SENIOR WOMEN

DATE	AGAINST	SCORE	WIN/LOSS	EVENT	VENUE
29/05/2007	Australia	14 - 6	Loss	Womens Water Polo World League	Tianjing, China
30/05/2007	Japan	13 - 9	Loss	Womens Water Polo World League	Tianjing, China
31/05/2007	China	9 - 8	Loss	Womens Water Polo World League	Tianjing, China
1/6/2007	Australia	16 - 8	Loss	Womens Water Polo World League	Tianjing, China
2/6/2007	Japan	11 - 10	Loss	Womens Water Polo World League	Tianjing, China
3/6/2007	China	13 - 7	Loss	Womens Water Polo World League	Tianjing, China
17/12/2007	Australia	17 - 1	Loss	Oceania Olympic Qualifying Series	Valley Pool, Brisbane
18/12/2007	Australia	18 - 1	Loss	Oceania Olympic Qualifying Series	Valley Pool, Brisbane
19/12/2007	Australia	20 - 3	Loss	Oceania Olympic Qualifying Series	Valley Pool, Brisbane

NEW ZEALAND JUNIOR WOMEN

DATE	AGAINST	SCORE	WIN/LOSS	EVENT	VENUE
14/07/2007	Netherlands Jnrs	19 - 9	Win	Holland Pre-Junior Worlds Competition	Holland
15/07/2007	Netherlands Jnrs	14 - 9	Win	Holland Pre-Junior Worlds Competition	Holland
16/07/2007	Netherlands Snrs	7 - 16	Loss	Holland Pre-Junior Worlds Competition	Holland
17/07/2007	USA	8 - 6	Win	Holland Pre-Junior Worlds Competition	Holland
18/07/2007	Netherlands Jnrs	12 - 10	Win	Holland Pre-Junior Worlds Competition	Holland
23/07/2007	Italy	8 - 7	Loss	7th FINA Junior Womens WP World Championships	Porto
24/07/2007	Canada	10 - 7	Loss	7th FINA Junior Womens WP World Championships	Porto
25/07/2007	Brazil	3 - 13	Won	7th FINA Junior Womens WP World Championships	Porto
26/07/2007	Russia	12 - 13	Won	7th FINA Junior Womens WP World Championships	Porto
27/07/2007	Australia	14 - 7	Loss	7th FINA Junior Womens WP World Championships	Porto
28/07/2007	Spain	12 - 7	Loss	7th FINA Junior Womens WP World Championships	Porto
29/07/2007	Netherlands	11 - 9	Loss	7th FINA Junior Womens WP World Championships	Porto

NEW ZEALAND SCHOOLGIRLS

DATE	AGAINST	SCORE	WIN/LOSS	EVENT	VENUE
17/12/2007	Australia	6 - 5	Loss	Trans Tasman School Girls Series	Valley Pool - Brisbane
18/12/2007	Australia	9 - 7	Loss	Trans Tasman School Girls Series	Valley Pool - Brisbane
19/12/2007	Australia	9 - 8	Loss	Trans Tasman School Girls Series	Valley Pool - Brisbane

NEW ZEALAND UNDER 15 GIRLS

DATE	AGAINST	SCORE	WIN/LOSS	EVENT	VENUE
11/7/2007	NSW-Wmn	2 - 5	Won	Trans Tasman U15 Shield Series	QE11 Park Pool
11/7/2007	NSW-Wmn	2 - 3	Won	Trans Tasman U15 Shield Series	QE11 Park Pool
12/7/2007	NSW-Wmn	3 - 5	Won	Trans Tasman U15 Shield Series	QE11 Park Pool

INTERNATIONAL RESULTS - MEN

NEW ZEALAND SENIOR MEN

DATE	AGAINST	SCORE	WIN/LOSS	EVENT	VENUE
30/11/2007	Australia	20 - 2	Loss	Oceania Olympic Qualifying Series	West Wave Aquatic Centre
1/12/2007	Australia	19 - 2	Loss	Oceania Olympic Qualifying Series	West Wave Aquatic Centre
2/12/2007	Australia	19 - 8	Loss	Oceania Olympic Qualifying Series	West Wave Aquatic Centre
26/05/2008	Australia	25 - 0	Loss	FINA Water Polo World League	Tokyo, Japan
27/05/2008	China	13 - 5	Loss	FINA Water Polo World League	Tokyo, Japan
27/05/2008	Iran	17 - 11	Win	FINA Water Polo World League	Tokyo, Japan
28/05/2008	Japan	14 - 7	Loss	FINA Water Polo World League	Tokyo, Japan
28/05/2008	Japan	15 - 8	Loss	FINA Water Polo World League	Tokyo, Japan
29/05/2008	Iran	11 - 10	Win	FINA Water Polo World League	Tokyo, Japan
30/05/2008	China	14 - 8	Loss	FINA Water Polo World League	Tokyo, Japan
30/05/2008	Australia	16 - 4	Loss	FINA Water Polo World League	Tokyo, Japan

NEW ZEALAND JUNIOR MEN

DATEAGAINSTSCOREWIN/LOSSEVENTVENUE18/08/2007Australia13 - 2Loss14th FINA Junior Men's WP World ChampionshipsLong Beach (U19/08/2007Greece15 - 7Loss14th FINA Junior Men's WP World ChampionshipsLong Beach (U20/08/2007Iran3 - 10Won14th FINA Junior Men's WP World ChampionshipsLong Beach (U21/08/2007Japan10 - 6Loss14th FINA Junior Men's WP World ChampionshipsLong Beach (U	
19/08/2007 Greece 15 - 7 Loss 14th FINA Junior Men's WP World Championships Long Beach (U 20/08/2007 Iran 3 - 10 Won 14th FINA Junior Men's WP World Championships Long Beach (U	DATE
20/08/2007 Iran 3 - 10 Won 14th FINA Junior Men's WP World Championships Long Beach (U	18/08/2007
	19/08/2007
21/08/2007 Japan 10 - 6 Loss 14th FINA Junior Men's WP World Championships Long Beach (U	20/08/2007
	21/08/2007
22/08/2007 Serbia 14 - 3 Loss 14th FINA Junior Men's WP World Championships Long Beach (U	22/08/2007
23/08/2007 Jamaica 3 - 14 Won 14th FINA Junior Men's WP World Championships Long Beach (U	23/08/2007
24/08/2007 Colombia 7 - 8 Won 14th FINA Junior Men's WP World Championships Long Beach (U	24/08/2007
25/08/2007 Mexico 3 - 8 Won 14th FINA Junior Men's WP World Championships Long Beach (U	25/08/2007

NEW ZEALAND SCHOOLBOYS

DATE	AGAINST	SCORE	WIN/LOSS	EVENT	VENUE
19/12/2007	Australia	18 - 10	Loss	Trans Tasman School Boys Series	Ashfield Pool-Sydney
20/12/2007	Australia	16 - 6	Loss	Trans Tasman School Boys Series	Sydney University Pool
21/12/2007	Australia	15 - 7	Loss	Trans Tasman School Boys Series	Sydney University Pool

NEW ZEALAND UNDER 15 BOYS

Date	Against	Score	Win/Loss	Event	Venue
11/7/2007	NSW-Men	4 - 5	Won	Trans Tasman U15 Shield Series	QE11 Park Pool
11/7/2007	NSW-Men	3 - 3	TIE	Trans Tasman U15 Shield Series	QE11 Park Pool
12/7/2007	NSW-Men	4 - 3	Loss	Trans Tasman U15 Shield Series	QE11 Park Pool

NATIONAL CHAMPIONSHIP RESULTS

SENIOR NATIONAL CLUB FINALS TOURNAMENT - AUCKLAND 28 June - 2 July 2007
FINAL PLACINGS:
Women1st Marist2nd Maranui3rd North Sport4th Marist Blue5th QEII6th Harbour CityMost Valuable PlayerRebecca McGuinness - MaranuiTui Dunlop - Maranui5th QEII6th Harbour CityMost Promising PlayerLauren Sieprath - MaristLauren Sieprath - Marist5th QEII6th Harbour CityMost Promising PlayerLisa van-Raalte - Marist5th QEII6th Harbour City
Men1st Harbour City Hawks2nd North Sport Wizards3rd Marist Magic4th Hutt HeatMost Valuable PlayerRichard Claridge-Harbour CityMost Promising PlayerEamon Lui-HuttMost Promising PlayerMatthew Payne-North SportMost Promising PlayerBen Tait-Harbour City
National B Grade Men's Championships
1st Tauranga Taniwhas2nd Waitakere Blue Devils3rd Marist Blue4th Pita Pit All Stars (not eligible for a placing)
SENIOR NATIONAL CLUB FINALS TOURNAMENT - CHRISTCHURCH 28 - 30 June 2008
FINAL PLACINGS:
Women1stMarist Magic2ndNorth Harbour Knights3rdQE11Crushers4thHutt Pelorus Dolphins5thHarbour City Hawks6thNZ Youth SquadMost Valuable PlayerLynlee Smith-North HarbourSamantha Schubert-Marist6thNZ Youth SquadMost Promising PlayerSamantha Schubert-MaristAnna Sieprath-Marist4nna Sieprath-Marist
Men 1st Harbour City Hawks 2nd Hutt Heat
3rd Marist Magic4th North HarbourMost Valuable PlayerTilo Kaisar-Harbour CityMost Promising PlayerChris Naylor-HuttMost Promising PlayerJohn Love-North HarbourMost Promising PlayerDaniel Jackson-Marist
JUNIOR WOMEN NATIONAL CHAMPIONSHIPS - WELLINGTON 1-4 June 2007 FINAL PLACINGS: 1st Marist 2nd Northsport 3rd QEII 4th Maranui 5th Harbour City Most Valuable Player Lauren Sieprath-Marist Most Promising Player Dana Harvey-Northsport Most Promising Player Tui Dunlop-Maranui Most Promising Player Casey Bowry-QEII
JUNIOR MEN NATIONAL CHAMPIONSHIP - AUCKLAND 19-22 July 2007
FINAL PLACINGS: 1st Marist Red 2nd Northsport A 3rd Harbour City 4th Hutt 5th Maranui 6th Northsport B 7th Waitakere 8th Marist Blue Most Valuable Player Andrew Sieprath-Marist Most Promising Player Matt Reid-Marist Most Promising Player John Love-Northsport Most Promising Player Connor Lui-Hutt
U18 YOUTH NATIONALS - AUCKLAND 4-7 October 2007
FINAL PLACINGS:
Women1st North Harbour A 5th Waitakere2nd Marist Red 6th Maranui3rd Harbour City 7th Bay of Plenty4th QE11 Crushers 8th Marist Blue9th North Harbour C10th North Harbour B7th Bay of Plenty8th Marist BlueMost Valuable PlayerLauren Sieprath-MaristMost Promising PlayerDana Harvey-North HarbourMost Promising PlayerAshley Smallfield-North HarbourMost Promising PlayerJasmine Myles-North Harbourt
Men 1st North Harbour A 2nd Harbour City 3rd Marist Red 4th Hutt 5th Waitakere Gold 6th Northern Districts 7th North Harbour B 8th Maranui Most Valuable Player Matthew Couper-Harbour City 7th North Harbour B 8th Maranui Most Promising Player Alexander Reed-North Harbour Adrian Franklin-North Harbour 4th Autrem Couper-Harbour City Most Promising Player Adrian Franklin-North Harbour 4th Autrem Couper-Harbour City 4th Autrem Couper-Harbour City

NATIONAL CHAMPIONSHIP RESULTS

U16 NATIONALS - QEII, CHRISTCHURCH 22-25 September 2007 FINAL PLACINGS: Girls 1st QE11 2nd Marist Red **3rd Waitakere** 4th Hutt 5th North Sport A 6th Maranui 8th Waikato 7th Tauranga 9th Marist Blue 10th North Sport B 11th Southland 12th Rotorua 13th Harbour City Most Valuable Plaver Casie Bowry-QE11 Most Promising Player laneta Hutchinson-Waitakere Most Promising Player Caitlin Duffy-Hutt Most Promising Player Julie Burns-Marist 2nd North Sport A Boys 1st Waitakere 3rd Hutt 4th Marist Red 5th Tauranga 6th Harbour City 7th Maranui 8th Waikato 9th North Sport B 10th QE11 11th Rotorua Most Valuable Player Adam Pye-Hutt Most Promising Player Thornton Munro-North Sport Most Promising Player Lewis Wild-Waitakere Most Promising Player Thomas Kearns-North Sport U16 DIVISION 2 NATIONALS - TAURANGA 28-30 September 2007 FINAL PLACINGS: Girls 1st North Sport C 2nd Marist White 3rd Waitakere B 4th Otago 5th Tauranga B Katherine Graaf-Marist Most Valuable Player Nina Lala-North Sport Most Promising Player Most Promising Player Kathryn Mcholm-North Sport Ashleigh Chibnell-Waitakere Most Promising Player 1st Marist Blue 2nd Marist White Boys 3rd Waitakere B 4th North Sport C 5th Hutt 6th Southland 7th Tauranga B 8th Otago Most Valuable Player Elliot Westgaard-Waitakere Most Promising Plaver Shaun Jenkins-Marist Most Promising Player Kurt Stevenson-Marist Most Promising Player Jason Sparks-North Sport U14 NATIONALS - WELLINGTON 13-16 December 2007 FINAL PLACINGS: Girls 1st North Harbour A 2nd Tauranga 3rd Hutt 4th Marist Red 5th Waitakere Gold 6th Rotorua 7th North Harbour B 8th Mountford Park 9th Waikato 10th Harbour City 11th Maranui 12th QE11 13th Marist Blue Most Valuable Player Caitlin Lopes da Silva-North Harbour Most Promising Player Sarah Landry-North Harbour Most Promising Player Kate Enoka-Hutt Most Promising Player Rebecca Parkes-Tauranga Boys 1st North Harbour A 2nd Marist Red 3rd Waitakere Gold 4th Hutt 7th North Harbour B 5th Tauranga 6th Waikato 8th Maranui 9th Marist Blue 10th Harbour City 11th QE11 Most Valuable Player Taylor Cross-North Harbour Most Promising Player Thomas Jones-Waitakere Most Promising Player Ryan Hayes-Tauranga Most Promising Player Sean Bryant-Hutt U14 DIVISIION 2 NATIONALS - HAMILTON 15-18 December 2007 FINAL PLACINGS: Girls 1st Waitakere Teal 2nd Otago 3rd Tauranga B 4th Mountford Park 5th Waikato B Millie Goldwater-Waitakere Most Valuable Plaver Most Promising Player Michelle Lum-On-Waitakere Most Promising Player Katherine Graham-Otago Most Promising Player Dominique Scragg-Waitakere 1st Marist White 2nd Waitakere Teal Boys 3rd Rotorua 4th Tauranga B 6th Otago 5th Hutt 7th Mountford Park 8th Waikato B Joe Jnr Boyce-Marist Most Valuable Player Most Promising Player Sebastian Bailey-Waitakere Most Promising Player Josh Thompson-Waitakere Most Promising Player

Ezra Howie-Water Polo Rotorua

NATIONAL CHAMPIONSHIP RESULTS

NEW ZEALAND PREMIER SCHOOL GIRLS CHAMPIONSHIPS - WELLINGTON 17-20 April 2008

FINAL PLACINGS:

1st Diocesan School 2nd Queen Margaret College 3rd Westlake Girls High School 4th Rangitoto College 5th Epsom Girls Grammar 6th Sacred Heart College(Lower Hutt) 7th St Margarets College 8th St Cuthberts 9th Mt Albert Grammar Girls 10th Massey High School 11th Villa Maria College 12th Tauranga Girls' College 14th Samuel Marsden Collegiate School 13th Marist College 15th Avondale College Simone Lewis-Diocesan School Most Valuable Player Most Promising Player Sian Ells-TeWhiu-Queen Margaret College Most Promising Player Caitlin Duffy-Sacred Heart College (Lower Hutt)

Jasmine Myles-Westlake High School NEW ZEALAND PREMIER SCHOOL BOYS CHAMPIONSHIPS - WELLINGTON 10-13 April 2008

FINAL PLACINGS:

Most Promising Player

1st Auckland Grammar School 2nd Rongotai College 3rd Rangitoto College 4th Westlake Boys High School 5th St Kentigern 6th Avondale College 7th St. Patrick's College (Silverstream) 8th Wellington College 10th Mt Maunganui College 9th Sacred Heart 11th Mt Albert Grammar Boys 12th Scots College 13th Kings College 14th Kelston BHS 15th Massey High School Boys 16th Tauranga Boys' College Most Valuable Player Thomas Kearns -Rangitoto College Finn Lowery-Rangitoto College Most Promising Player Most Promising Player Richard Small-Auckland Grammer School

NEW ZEALAND SECONDARY SCHOOL GIRLS DIVISION 2 NATIONALS - HAMILTON 1-4 May 2008

Alex Mackenzie-Westlake Boys High School

FINAL PLACINGS:

Most Promising Player

1st Waika	ato Diocesan	2nd Baradene
3rd Sacred Heart (Hamilton)		4th Hamilton GHS
5th Carm	el	6th Te Puke High School
7th Corra	in	8th Mt Roskill College
9th John	Paul College	10th St Kentigern College
11th St Mary's College		12th Western Heights High School
13th St Catherine's College		14th Hutt Valley High School
15th Auc	kland Girls Grammar School	16th Northcote Girls
Most Valuable Player	Megan Smylie – Waikato Diocesa	an
Most Promising Player	Allannah Peat - Te-Puke High So	chool
Most Promising Player Rachael Fabling - Sacred I		Girls' College

NEW ZEALAND SECONDARY SCHOOL BOYS DIVISION 2 NATIONALS - HAMILTON 27 April-1 May 2008

Lisa Mudgway - Sacred Heart Girls' College

FINAL PLACINGS:

Most Promising Player

1st St Johns Colle	ege	2nd Long Bay College
3rd John Paul Co	ollege	4th Glendowie College
5th Church Colle	ege	6th Hutt Valley High School
7th Western Spri	ngs	8th St Paul's Collegiate School
9th ACG Senior		10th NaeNae College
11th Northcote C	College	12th Hamilton Boys' High School
13th Rotorua Boy	ys High School	14th Rotorua Lakes High School Tawa College
15th Mt Roskill B	Boys	16th Takapuna Grammar School
17th Otumoetai C	College	17th Palmerston North BHS
19th Tawa Colleg	ge	20th Pinehurst College
Most Valuable Player Lesher	n Govender-Longbay Colle	ege
Most Promising Player Matthe	ew Bryant-Naenae College	
Most Promising Player Luke W	Vestgaard-ACG Parnell Col	llege
Most Promising Player Thoma	as Richardson-John Paul C	College

32

CURRENT HOLDERS: NEW ZEALAND WATER POLO CLUB CHAMPIONSHIPS (AS AT 30 JUNE 2008)

Presented	Name	Ву	For	Held By
1956	Ryan Cup	Jack Ryan	Winner Men's Inter-club	Harbour City
1972	Bill Bol Cup	Bill Bol	Second Men's Inter-club	Hutt
1984	Valley Summer	Lower Hutt Council	Third Place Men	Marist
	Programme			
1972	Ladies Trophy	NZWPB	Winner Women's Inter-club	Marist
1972	Bill Bol Cup	Bill Bol	Second Women's Inter-club	North Harbour
1986	Wellington Women	Wellington Women	Third Women's Inter-club	QEII
	Supporters Cup			
1982	Vera Reid	Vera <mark>Re</mark> id	Men's Player of Tournament	Tilo Kaisar
	Memorial Trophy			
1983	Jaap de Haan Trophy	Jaap de Haan	Women's Player	Lynlee Smith

PREVIOUS HOLDERS: NEW ZEALAND WATER POLO CLUB CHAMPIONSHIPS

New Ze	aland Men's Champions				
1956	Spreydon	СН	2002	North Harbour	AK
1957	Waitemata	AK	2003	NorthSport	AK
1958	Hutt	WN	2004	NorthSport	AK
1959	Hutt	WN	2005	Maranui	WN
1960	Waitemata	AK	2006	Maranui	WN
1961	Waitemata	AK	2007	Harbour City	WN
1962	Wellington Club	AK	2008	Harbour City	WN
1963	Waitemata	AK	2000		
1964	Waitemata	AK	New Ze	aland Women's Champions	
1965	Wellington Club	WN	1972	Auckland	AK
1966	Wellington Club	WN	1973	Avondale	AK
1967	Navy	AK	1974	University	AK
1968	Waitemata	AK	1975	Avondale	AK
1969	Maranui	WN	1976	Avondale	AK
1970	Maranui	WN	1970	Avondale	AK
1971	Hutt	WN	1978	Newmarket	AK
1972	Maranui	WN	1978	Pegasus	CH
1972	Maranui	WN	1979	Pegasus	CH
1973	Beck-Sockburn	CH	1980	Pegasus	CH
1974	Beck-Sockburn	CH	1981	Maranui	WN
1975	Beck-Sockburn	CH	1982	Maranui	WN
1976	Beck-Sockburn	СН	1985		WN
1977		WN	1984 1985	Maranui New Brighton Hertz	CH
1978	Maranui		1985	New Brighton Hertz	
	Maranui	WN WN		Glenfield Aquatics	AK
1980	Maranui		1987	Crossdale New Brighton	CH
1981	Maranui	WN	1988	Bond St Inn Maranui	WN
1982	Sockburn	CH	1989	Teamprint Sockburn	CH
1983	Maranui	WN	1990	Teamprint Sockburn	CH
1984	Maranui	WN	1991	Glenfield Aquatics	AK
1985	Avon Steinlager	СН	1992	Glenfield Aquatics	AK
1986	Access Brokerage Maranui	WN	1993	Waitakere	AK
1987	Maranui	WN	1994	Jellie Park	CH
1988	Maranui	WN	1996	Maranui	WN
1989	Glenfield	AK	1997	Maranui	WN
1990	Capital Power Maranui	WN	1998	Marist	AK
1991	Capital Power Maranui	WN	1999	Marist	AK
1992	Capital Power Maranui	WN	2000	Harbour City	WN
1993	Marist	AK	2001	Harbour City	WN
1994	Sockburn	СН	2002	North Harbour	AK
1996	Harbour City	WN	2003	Maranui	WN
1997	Marist	AK	2004	Marist	AK
1998	Marist	AK	2005	Marist	AK
1999	Harbour City	WN	2006	Marist	AK
2000	Marist	AK	2007	Marist	AK
2001	North Harbour	AK	2008	Marist	AK

Presented	Name	Ву	For	Held By
Circa 1973	Sinclair/Mark Trophy	Mr C Sinclair and	Winners Junior Men's	Marist
		Mr K A Mark	Championships	
1992	Player of the	Mr Chris Hayward	Junior Men's Player of	Andrew
	Tournament Trophy	Auckland	the Tournament	Sieprath
Circa 1985	Mazzoleni Cup	Jack Mazzoleni	Winners Junior Women's	Marist
			Championships	
			Junior Women's Player of	Lauren Sieprath
			the Tournament	

CURRENT HOLDERS: NEW ZEALAND JUNIOR CHAMPIONSHIPS* (*changed to an Inter-Club Event 1995)

PREVIOUS HOLDERS: NEW ZEALAND JUNIOR CHAMPIONSHIPS

Junior M	Aen's Champions	Junior V	Vomen's Champions
1992	Auckland	1992	Wellington
1993	Auckland "A"	1993	Wellington "A"
1994	Wellington	1994	Auckland
1995	Maranui	1995	Maranui
1996	North Harbour	1996	Hamilton
1997	North Harbour	1997	Hamilton
1998	Maranui	1998	Marist
1999	Marist	1999	Marist
2000	North Harbour	2000	Marist
2001	North Harbour	2001	Marist
2002	North Harbour	2002	Hutt
2003	NorthSport	2003	Marist
2004	NorthSport	2004	Marist
2005	Maranui	2005	Marist
2006	Marist	2006	NorthSport
2007	Marist	2007	Marist

CURRENT HOLDERS: NEW ZEALAND SCHOOLBOYS AND SCHOOLGIRLS CHAMPIONSHIPS

Presented	Name	For	Held By
1986	NZ Secondary Schoolboys Water Polo	Winner Secondary	Auckland Grammar
	Championships Trophy	Schoolboys Championships	
1986	NZ Secondary Schoolboys Water Polo	Player Secondary Schoolboy	Thomas Kearns
	Player of the Tournament Trophy	Player of the Tournament	
1986	NZ Secondary Schoolgirls Water Polo	Winner of Secondary	Diocesan School
	Championships Trophy	Schoolgirls Championships	for Girls
1986	NZ Secondary Schoolgirls Water Polo	Secondary Schoolgirls Player	Simone Lewis
	Player of the Tournament Trophy	of the Tournament	

PREVIOUS HOLDERS: NEW ZEALAND SCHOOLBOYS AND SCHOOLGIRLS CHAMPIONSHIPS

Schoolb	oys Champions	Schoolg	girls Champions
1992	Wellington College	1992	Westlake Girls High School
1993	Rongotai College	1993	Westlake Girls High School
1994	Rongotai College	1994	Westlake Girls High School
1995	Rongotai College	1995	Wellington High School
1996	Rongotai College	1996	Hamilton Girls High School
1997	Wellington College	1997	Wellington Girls College
1998	Auckland Grammar	1998	Epsom Girls Grammar
1999	Rangitoto College	1999	Epsom Girls Grammar
2000	Westlake Boys High School	2000	Epsom Girls Grammar
2001	Westlake Boys High School	2001	Avondale College
2002	Westlake Boys High School	2002	Sacred Heart Lower Hutt
2003	Auckland Grammar School	2003	Diocesan School for Girls
2004	Sacred Heart College	2004	Epsom Girls Grammar
2005	Auckland Grammar	2005	Sacred Heart
2006	Rangitoto College	2006	Diocesan School for Girls
2007	Rongotai	2007	Westlake Girls High School
2008	Auckland Grammar	2008	Diocesan School for Girls

CURRENT HOLDERS: SENIOR SECONDARY SCHOOLS B GRADE CHAMPIONSHIPS - Inaugurated 2002

For	Held By
Winner - Boys B Grade (Hamilton) - Boys B Grade (Christchurch)	St Johns College
Player of the Tournament Secondary Schoolboys - Boys/Mixed B Grade (Hamilton) - Boys/Mixed B Grade (Christchurch)	Leshern Govender —
Winner - Schoolgirls B Grade (Hamilton) - Schoolgirls B Grade (Christchurch)	Waikato Diocesan School for Girls
Player of the Tournament Schoolgirls B Grade - Girls B Grade (Hamilton) - Girls B Grade (Christchurch)	Megan Smylie —

PREVIOUS HOLDERS: SENIOR SECONDARY SCHOOLS B GRADE CHAMPIONSHIPS

Schoolboys Champions Sch		Schoolg	rirls B Grade Champions
2003	Wellington High School	2003	Hamilton Girls High School
2004	Westlake Boys High School	2004	Hamilton Girls High School
2005	Church College (Hamilton event)	2005	Mt Roskill (Hamilton event)
2005	St Andrews (Christchurch event)	2005	Avonside Girls (Christchurch event)
2006	Mt Maunganui College	2006	Sacred Heart Girls College
2007	Tauranga Boys College	2007	Sacred Heart Girls College (Hamilton)
2008	St Johns College	2008	Waikato Diocesan School for Girls

CURRENT HOLDERS: UNDER 18 CHAMPIONSHIPS

For	Held By
Winner Under 18 Men's Championship	North Harbour
Player of the Tournament Under 18 Men's	Matthew Couper
Winner of the Under 18 Women's Championship	North Harbour
Player of the Tournament Under 18 Women's	Lauren Sieprath

PREVIOUS HOLDERS: UNDER 18 CHAMPIONSHIPS

Under 18 Men's Champions

Under 1	8 Men's Champions	Under 1	8 Women's Champions
2000	North Harbour	2000	Marist
2001	North Harbour	2001	Hutt
2002	North Harbour	2002	Hutt
2003	NorthSport	2003	Marist
2004	Marist	2004	Marist
2005	NorthSport A	2005	Marist Red
2006	North Harbour	2006	North Harbour
2007	North Harbour	2007	North Harbour

CURRENT HOLDERS: UNDER 16 CHAMPIONSHIPS - Changed to an Inter-Club Event 1996

For	Held By
Winner Under 16 Provincial Championship Boys 2000	Waitakere
Player of the Tournament Under 16 Boys 2000	Adam Pye
Winner of the Under 16 Provincial Championship Girls 2000	QEII
Player of the Tournament Under 16 Girls	Casie Bowry

PREVIOUS HOLDERS: UNDER 16 CHAMPIONSHIPS

Under 1	6 Boys Champions	Under 1	6 Girls Champions	
1993	Wellington	1993	Auckland	
1994	Auckland A	1994	Auckland A	
1995	Wellington A	1995	Wellington A	
1996	Marist	1996	Marist A	
1997	Waitakere	1997	Marist	
1998	Maranui	1998	Marist	
1999	North Harbour	1999	QE11	
2000	North Harbour	2000	Hutt	
2001	Maranui	2001	Marist	
2002	North Harbour A	2002	Marist	
2003	NorthSport	2003	Marist	
2004	Marist	2004	Marist	
2005	NorthSport	2005	Marist Red	
2006	Northsport	2006	QEII	
2007	Waitakere	2007	QEII	

CURRENT HOLDERS: UNDER 14 CHAMPIONSHIPS - Inaugurated 2002

For	Held By
Winner Under 14 Boys Championship	North Harbour
Player of the Tournament Under 14 Boys	Taylor Cross
Winner of the Under 14 Girls Championship	North Harbour
Player of the Tournament Under 14 Girls	Caitlin Lopes da Silva

PREVIOUS HOLDERS: UNDER 14 CHAMPIONSHIPS

Under 14 Boys Champions			
2002	Marist		
2003	NorthSport		
2004	NorthCoort		

2004	NorthSport	
2005	NorthSport A	
2006	Waitakere	
2007	North Harbour	

Under 14 Girls Champions

2003 Marist 2004 QEII 2005 QEII	
2005 QEII	
2006 Marist	
2007 North Harbou	r



