# New Zealand Water Polo Annual Report

2012/13



### **Supporters of New Zealand Water Polo**















































# **CONTENTS**

BOARD MEMBERS & STAFF	1
HIGH PERFORMANCE APPOINTMENTS	2
AWARD HOLDERS	3
CHAIRMANS REPORT	4
OPERATIONAL REPORT	6
BUSINESS DEVELOPMENT REPORT	10
FINANCIAL REPORT	11
FINANCIAL STATEMENTS	12
Financial Performance	12
Movements in Equity	14
Financial Position	15
Notes to the Financial Statements	16
PARTICIPANT NUMBERS	22
Distribution of Players by Area	22
Players by Area & Activity	23
Player Movements	24
INTERNATIONAL RESULTS	25
Women's International Results	25
Men's International Results	27
12th Panasonic Pan Pacific Youth Water Polo Festival	29
NATIONAL RESULTS	30
National Men's & Women's League	30
Under 20 National Championships	30
Under 18 National Championships	31
Under 16 National Championships	32
Under 14 National Championships	33
New Zealand Secondary Schools	34
OBITUARIES	36

# **BOARD MEMBERS & STAFF**

Patron Sir Stephen Tindall

**Chairman** Rob Borgers

**Board of Directors** Chris Hayward

Keith Brodie John Payne

Sarah Polaschek

Nigel Ainley

Sharon Geary

Paul Kayes

Operations Director Eelco Uri

National Office Manager Pamela Scheirlinck

Business Development Manager Russell McConnochie

Northern Junior Development officer James Davidson

**Principal Address** The AUT Millennium Centre

17 Antares Place

Mairangi Bay

Auckland 0632

Postal Address P O Box 302 - 145

North Harbour Auckland 0627

Bank Bank of New Zealand - Rotorua Branch

**Auditors** KPMG

# **HIGH PERFORMANCE APPOINTMENTS**

		Women's Programme	Men's Programme
	Convenors	Sharon Geary	Chris Hayward
Senior	Head Coach Assistant Coach Team Manager	Attila Biro Matt Payne Julie Ellis	Jozsef Sike Zoltan Ridzyk Holona Lui
Junior	Head Coach Assistant Coach Technical Coach Team Manager	Richard Claridge Michael Buck Attila Biro Sharon Geary	N/A
Schools	Head Coach Assistant Coach Team Manager	Matt Payne Emily Cox Jane Foster	Johnathon Ware Andy Skora Holona Lui
Youth (Born 96)	Head Coach Assistant Coach Assistant Coach Team Manager Team Manager	Davor Carevic Tim Chambers Jess Dorman Janet Oloapu -	Andy Skora Alex Mackenzie James Davidson Sonia Sherborne Kate Casey
U15 (Born 98)	Head Coach Assistant Coach Goalkeeper coach Team Manager Team Manager	Richard Claridge Tim Chambers Dana Harvey Lynn Tonkin -	Jim Floerchinger Tim Hunt - Nicola Ellis Karen Jensen

# **AWARD HOLDERS**

	C Hayward	2002		
Life Members	E Burman	2006		
	D Campbell	2009		
	C Hayward	1998		
	C Hesketh	1998		
Honours Awards	E Burman	2001		
	D Campbell	2002		
	S Barrett		G Williams	2002
	A Carter		M Richards	2002
	G Doherty		K Goldsworthy	2005
	K Mark		G Campbell	2006
	G Smeith		L Percy	2007
	P Walls		D Carevic	2008
Service Awards	J Harvey		J Foster	2009
	E Burman	1998	T Cox	2011 (RIP)
	I Ansell	1998	M Brooks	2011
	K Williams	1998	J Ware	2011
	A Gibson	2000	P Monney	2011
	S Knights	2001	A Koscis	2012
	G Benge	2001	R Tindall	2012

### CHAIRMANS REPORT

This being my last report as chair of New Zealand Water Polo it gives me great pleasure to report meeting all our targets and exceeding our budgeted expectations in the financial year recently completed.

There were many critical of decisions made four years ago by the board, but as we have consolidated our strategy and stayed focused on our core services we have gone from strength to strength.

This is in large part due to the vast number of volunteers who willingly donate their time and energy to our sport. We could not achieve the things we do without you.

This is regularly witnessed throughout the country and touches everyone involved in the game. Thank you all for your efforts and continued support.

Huge recognition needs to go to the 4 people who deliver to our sport and are our only paid administrators. Pam, Russell, Eelco and James. As a board we have identified that we cannot continue to provide the depth and breadth of service we currently do with only 4 people in head office.

The organization of tournaments, coaching programs, FlippaBall and our administration generally has stepped up a notch in the last 2 years. Our finances are in a much better state, but having said that we are still dependent on Charitable Trusts for our ultimate survival.

We are making strides towards self-sustainability and that is evidenced through us being involved in running approximately 52 tournaments a year in some way. That averages out at one a week and we must therefore remember the enormous work rate from our colleagues and volunteers. Trying to quantify the sport's contribution to the wider community and economic impact is difficult to assess but we have started to build a model, which helps with this assessment. We hope this will give us the information we need to be able to get more financial support for our great game.

Application for Charitable status of the Foundation has been made to the Charities Commission and the inaugural Trustees appointed by the NZWP Board will be, David Jackson, Prem Maan, Keith Brodie, John Payne and myself. I am also very pleased to report that Sir Owen Glenn has agreed to be the first Patron of the Foundation.

Sir Stephen Tindall has agreed to continue as Patron of NZ Water Polo and we are grateful to him for his continued support and wisdom.

Although under positive stress most aspects of our sport are being well managed at the moment. Since the appointment of James Davidson in the Auckland region, FlippaBall has shown a strong growth trend. To date we are seeing growth of approximately 30% per annum in the Auckland area and when combined with the development of Junior Water Polo the region is showing real signs of positive development. The flow on effect of this growth must inevitably be pressure on clubs to pick up these children and the pool space to accommodate the growth. It's good to see the building of a new pool at the Millennium Centre started, as I'm sure that will help take some of the stress off existing facilities once opened.

New clubs, so vital to the development of the sport in New Zealand, has also picked up. In this last 12 months we have seen the establishment of the Hibiscus Coast and Sea Wolf Water Polo Clubs. Since the end of the financial year Kapiti Water Polo Club has also become established. As a strategy NZWP wanted to encourage the start of at least one club per annum. This is another positive development for the sport, as it will ultimately add to the depth of participants in the game. We now have 18 registered clubs affiliated to NZWP and we should be aiming to have at least 30 within the next 10 years.

It appears to be true that wherever a new facility is built a new club becomes established so it is important for NZWP and all aquatic sporting bodies to become active in their local communities and promote new deep-water facilities as much as they possibly can.

Continued

### Chairman's Report, continued

Our high performance teams continue to compete at the highest levels Internationally but under financial stress to the individuals who participate. It seems counter-intuitive that High Performance Sport New Zealand will only back proven performers and the small pot of money available to up and coming sports or individuals is hard to get.

Our Junior Male and Female teams performed incredibly well this year and we should be making every endeavor to try and build on this success by keeping them together and building their competitive skills internationally. Unfortunately unless we find a source of funds outside of High Performance NZ the burden of costs will continue to fall on the parents and fund-raising activities undertaken by willing volunteers and supporters. The high performance aspect of water polo in NZ will be one area where the Foundation will look to help out in the future.

Our top referees continue to be recognized by FINA and we are pleased to have the maximum allowable contingent of 7 international referees on their list. New Zealand Water Polo continues to be a strong supporter of the FINA family globally and we will be applying to host another International competition shortly. Whether our submission and application is awarded we will have to wait and see. But we are hopeful of building on our successful hosting of other international events. Eelco and Russell have a strong commitment to excellence when running these tournaments and we seem to be able to refine them every time we run them.

As always we would be nothing without the support of our Charitable Trusts. Their contribution to our strategic direction through the funding of our daily operations and tournaments is commendable and appreciated. It is through their direct support that we are able to reach out to 15,000+ individuals in the wider water polo community and deliver a wonderful experience in our sport. We would like to thank you all and hope we can continue to deliver to your expectations so our partnerships remain intact.

To the current board members and all the others I have had the privilege of serving with over the last 9 years, I thank you for your contribution, support and the voluntary hours you have all committed over that time.

Under the new structure of 4 elected and 4 appointed members the risks will be to drift into management and be less focused on delivering to strategy. Bringing a range of skills and perspective to the board table will be very important for the board to remain effective over the coming years.

The separation of management from governance that took place in 2004 has been very positive for the sport as a whole. We have had a few hiccups, but that is what growth and managing risk is all about. Fortunately we have a strong collective memory and will remember the historical events that have lead us to this very positive time in our sports journey in New Zealand.

The future is bright and the next 10 years holds the key to our participation on the global stage. The remaining members of current board and the two newly appointed members have a strong commitment to change and making our sport better at all levels of the game.

Finally, this is the end of an era. Under the new board rules and constitution Chris Hayward (CH as we fondly know him as) cannot stand again for reappointment to the board. His selfless contribution to NZ Water Polo over the years has been tremendous and must be acknowledged in this my final note. He has so many local and international friends and acquaintances within the sport I'm sure he'll continue to focus on supporting the achievements of up and coming players, referees, administrators, and he will always be available for advice for years to come.

As a life member CH also retains the right to attend board meetings as an observer or as a sub-committee member so his expertise will not be lost.

I have appreciated your advice and knowledgeable contributions around the board table over the years. From me CH it is a humble thank you, from our sport it is the acclimation so richly deserved for a person who has given so much such as you.

### **Rob Borgers**

Chairman New Zealand Water Polo

### **OPERATIONAL REPORT**

### TOGETHER WE ARE THE FUTURE OF WATER POLO

2012/2013 has been another big year for New Zealand Water Polo; New Zealand Water Polo being all those involved in our fantastic sport.

Together we delivered water polo and we did it well! A lot of effort has also gone into our new Strategic Plan. **Together we are the future of water polo** and we need to work as a team to ensure we keep continuing to refine and grow our organisation and develop our sport.

### **ACKNOWLEDGEMENTS**

As always, I would like to recognise our volunteers, players, coaches and officials of our clubs, our schools and our National Programmes and everyone else who contributed to and supported water polo in the past 12 months.

Also a big thank you to Sport NZ, our funders and sponsors, NZWP Board Members and our office staff, you all are invaluable when it comes to delivery, growth and promotion of our sport.

I would like to take this opportunity to thank Gillian Bowie for her 16 (!) years on the Southland Water Polo Board. Gillian stepped down at their last AGM. On behalf of the NZ Water Polo community, thank you very much for all you have done for our sport.



### **NATIONAL CHAMPIONSHIPS / COMPETITIONS**

One of our main priorities is to deliver outstanding domestic competitions for participants and supporters.

In 2012/13 we delivered 24 National Championship Events with 186 teams competing.

Congratulations to the following Clubs and Schools for winning the following National Championship titles:

Girls / Women	Boys / Men
North Harbour A	Waitakere Gold
Rotorua	Rotorua
North Harbour	Marist Red
Rotorua	Waitakere Gold
North Harbour A	North Harbour A
Rangitoto College	Sacred Heart College
John Paul College	St Peter's College
Southland Girls' High	Christchurch Boys' High
North Harbour	Waitakere
North Harbour Earcon	Marist Magic
North Harbour Earcon	Marist Magic
North Harbour Earcon	North Harbour
	North Harbour A  Rotorua  North Harbour  Rotorua  North Harbour A  Rangitoto College  John Paul College  Southland Girls' High  North Harbour  North Harbour Earcon  North Harbour Earcon



Continued

<sup>\*</sup> Under 20 ranking based on NZL entries in Under 20 Pan Pacs divisions

<sup>\*\*</sup> National League Shield is incorporated into the National League Minor Championship

### Operational Report, continued

### TRANS TASMAN TROPHY

An inaugural men's and women's Trans Tasman Club Trophy was played for; within the National League Minor Championship, Australian teams from Canberra (women and men) and Tasmania (men) played all NZ Club teams, as well as each other (in Rotorua).

### 2013 Trans Tasman Club Trophy Winners:

Women Waitakere Blue Diamonds (Auckland)

Men Marist Magic (Auckland)

### 2012 PANASONIC PAN PACIFIC YOUTH WATER POLO FESTIVAL

The 2012 Panasonic Pan Pacific Youth Festival was a fantastic event, larger than ever before and a huge success. Some stats:

- 131 teams
- 1700+ players
- 350+ management and officials
- 8 divisions
- 11 days of competition
- 451 games
- 5 Venues
- World Class Opening Ceremony
- Medal winners from 3 different countries
- International Referee Team (incl. 5 Olympic Referees)

### Congratulations to the 2012 medal winners:

Division	Gold	Silver	Bronze
Under 14 Girls	North Harbour A (NZL)	Tauranga A (NZL)	Melville (AUS)
Under 14 Boys	Marist Red (NZL)	Waitakere Gold (NZL)	Tauranga (NZL)
Under 16 Girls	NSW Blue (AUS)	North Harbour (NZL)	Harbour City (NZL)
Under 16 Boys	NSW Blue (AUS)	NSW Country (AUS)	Tauranga (NZL)
Under 18 Women	North Harbour Earcon (NZL)	Australia Gold (AUS)	NSW Blue (AUS)
Under 18 Men	CDM Polo (USA)	NSW Blues (AUS)	NSW Waratahs (AUS)
Under 20 Women	North Harbour (NZL)	Marist (NZL)	Australia Gold (AUS)
Under 20 Men	FRANZ Combined (NZL)	Waitakere (NZL)	Marist (NZL)



Continued



### Operational Report, continued

### 2013 FINA WATER POLO WORLD LEAGUE - ASIA/OCEANIA

NZ Water Polo had the great pleasure to host the 2013 FINA Water Polo World League - Asia/Oceania.

7 national teams (from Australia, China, Japan and New Zealand) in two genders showed off their skills in a double round robin competition at the Westwave Aquatic Centre, Henderson – Auckland.

Once again New Zealand showed it is amongst the best in the world when it comes to hosting/organising international competitions. The official FINA report could have not been more positive, something which we are sure supports any future bids to host international FINA events.

The World League success reflects on the fantastic work done by our volunteers, we couldn't do it without you!



### **OFFICIALS' DEVELOPMENT**

Once more, a big thank you to our referees and other officials, officiating is hard at the best of times, something we all know but hardly ever acknowledge!

Officials' Development is key to any sport and water polo is no exception. Referees, goal judges and table duty personnel need experience, just as players and coaches.

NZ Water Polo has continued to deliver, where possible, Referee Workshops during National Championships, as well as mentoring, and support clubs and individual referees.

Clubs play a very important role in the recruiting, developing and retaining of officials. To ensure our future as a sport we must, together, make officials' development a priority focus area. We need to revisit our 'together-task' of each club having an Officials Coordinator to ensure effective delivery of Officials' Development.


NZ Water Polo is committed to expanding the online resources for officials to meet the need of knowledge expansion and to ensure continuous improvement.

### 2012/13 FINA Referee Appointments:

- Mr. Michael Brooks: 2012 FINA World Youth Water Polo Championships (Perth, Australia) – bronze medal game women
- > Mr. Steve Knights: 2013 FINA World League Asia/Oceania
- Mr. John Waldow: 2012 FINA World Youth Water Polo Championships (Perth, Australia) and 2013 FINA World League Asia/Oceania



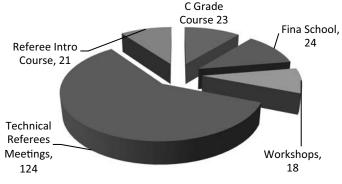
The 2013 FINA School for Water Polo Referees is scheduled for November 23/24, dates to be confirmed.



### **Referee Accreditation Numbers:**

# A-Grade, 27 FINA, 7 (=) C-Grade, 143 (+10)

### **Referee Development Numbers:**



Continued

Page 8

### Operational Report, continued

### **COACH DEVELOPMENT**

Coach Development is a vital part of the future of our sport. Coaching drives almost everything, from player development to competitions to fundraising. As for Officials' Development we must ensure each club has a Coaching Coordinator in place. This is the only way to ensure proper management and delivery of our Coach Development Framework. There are many challenges when it comes to coaching; numbers, time, quality, etc. Together we can achieve so much more, however we must work as a team and make this area a priority.

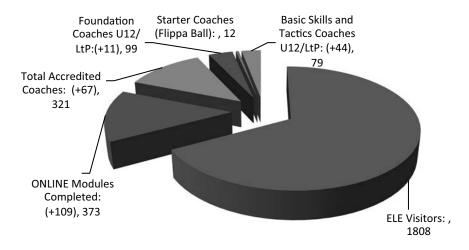


To accommodate accessibility of Coach Development, NZ

Water Polo is committed to keep investing in and growing the electronic learning resources.

In the past reporting period Coach Development hasn't received the support and attention it needs, together let's make it a priority to change this.

### **Coach Development Numbers:**



I would like to stress once more that all we do and achieve in any of the above (strategic) areas is only possible through the support of our volunteers, officials, supporters and sponsors. Your contributions are invaluable and are much appreciated. All of you are an integral part of the water polo community and a key ingredient for the success of our sport.

### **TOGETHER WE ARE THE FUTURE OF WATER POLO!**

Yours in water polo,

Eelco



### BUSINESS DEVELOPMENT REPORT

### PROUD TO BE PART OF WATER POLO

We spend a lot of time addressing funding opportunities so we needed a brief summary of "Why Water Polo?". The following is what we came up with:

The NZWP community delivers around 90 events every year.

Including 50 from NZWP with the aid of volunteers and delivery partners:

### **90 EVENTS**

- 16 National Championships
- 28 Flippa Ball Leagues and activities
- 5 Regional U12 / Intermediate Tournaments
- 1 large international event

### 14,000

There are over 14,000 participants playing Water Polo in New Zealand. They play for:

- Schools Primary, Intermediate and Secondary.
- Social Leagues

## 5,000

Over 5,000 primary school children across New Zealand have participated at least once in Flippa Ball Leagues over the last year. This number grew by 21% last year. Over 3,500 also took part in Flippa Ball activities (not competition).

### **AQUATIC** CONFIDENCE/ COMPETENCY

Water Polo provides a fun environment where skills and fitness are encouraged. Values such as teamwork, learning to win and lose and commitment are part of the learning environment.

However, from the surveys we have held:

- Over 50% of our Flippa Ball participants have never had a swimming lesson.
- Over 50% of our players never came through a swimming club.

Our sport provides the motivation for children to become very aquatically competent.

# \$3 MILLION

Over the past three years the international competitions run by NZWP have brought over \$3 Million of economic benefit to New Zealand through international bed-nights. Each Pan Pacs brings over 800 international visitors who stay for approximately 4,300 bed nights. Each event generates almost \$900,000 in international bed night only.

### 600%

Less than \$500,000 was invested by government (through Sport NZ and MED) and Councils in NZWP and the events over the past three years. We returned over \$3 Million - this is a return on investment of over 600%.

Unfortunately Sport NZ only value sport by the numbers taking part in the activity.

### **\$4 MILLION**

Over the next three years the forecasted international competitions that NZWP will host will bring over \$4 Million of economic benefit to New Zealand.

### This is impressive!

The economic impact that Water Polo in New Zealand has on the community is disproportionate considering the size of the sport and the number of paid employees. We are compared to Hockey the ability to host large events however they have 21 staff where we have 4!

When people ask about Water Polo you can tell them a great story backed with facts.

We may all agree that we have a long way to go however we do need to reflect on what we have and be proud.

### **Russell McConnochie**

### **Business Development Manager**

### FINANCIAL REPORT

Once again the financial report is better than was expected compared to the budgets approved by the board at the beginning of the year.

Our surplus result is a combination of the two accounts that we have, one for the NZWP activities and the second for the High Performance activities. The figure of \$86,517 reflects a surplus of \$117,537 for the former and a deficit of \$31,020 for the latter.

The High Performance account is used to fund coaches, training camps and tours and is kept separate from the other activities of NZWP. The funds in this account comprise of:

- · surplus's from fund raising activities,
- funds paid by athletes participating in the programmes towards their costs.

Year on year, if the High Performance surplus/deficit is removed, the surplus from the activities of NZWP are approximately \$75,151 for 2012 and \$117,537 for 2013. The difference in the two years roughly equates to the surplus from hosting two international competitions.

Areas to note on reviewing the Statement of Financial Performance are:

### 1. Competitions Revenue Centre

During the 2012/13 year NZWP delivered two international events – The 2012 Pan Pacific Youth Water Polo Festival and the 2013 FINA Water Polo World League, Asia Oceania. Although the surplus for these events plus the National Championships looks impressive the grants that have supported these events (see the Notes to the Financial Statements 4B) equal the surplus. This means the significant effort that the office and key volunteers put into national and international events would amount to a break even situation without gaming trust grants.

### 2. Flippa Ball Revenue Centre

Flippa Ball continues to be a major contributor to NZWP without which we would not be able to operate with the same level of staffing. Although the 2013 figure is down on the previous year this reflects less funding being granted for the activity. If the funding is taken out of both years (funding amounts are listed in the Notes to the Financial Statements 4B).then the surplus from Flippa Ball has grown by \$21,000 or 23% year on year.

### 3. Development Service Centre

The past year there was very little scheduled for Development which is reflected in the amount spent in this area. Looking forward, the Strategic Plan identifies a lot of work in this area.

### 4. High Performance Teams Service Centre

The deficit in the High Performance accounts reflects the level of investment that has gone back into the programs over the last year. A considerable amount of effort goes into fundraising by the High Performance Conveners and teams which means that the programs have collectively benefited by more than \$100,000 of funding. This is manifested in coach payments and the amount that individuals in the teams travelling have had to pay being reduced.

### 5. Administration

The year on year change in the Administration surplus is due to the reduction in accrued annual leave by the staff of NZWP. In other words the paid employees took enough holidays to be able to reduce the accrued amount by approximately \$13,000.

Funding continues to be a challenge with most Gaming Trusts signaling, once again, a drop in funding revenue which leads to a drop in the available funds for redistribution. The 2012/13 year has been particularly difficult with one of our beneficial trusts loosing sites in Auckland resulting in almost zero funding from that source. In addition some other funders not being able to assist or reducing their grants meant that particularly in the Flippa Ball area we were well under our expected grant income.

In Summary - despite a reduction in funding we were still able to produce a healthy surplus.

### **Russell McConnochie**

### **Business Development Manager**

# FINANCIAL STATEMENTS

# **Financial Performance**

### For the Period Ended 30 June 2013

Note	12 Months June 2013 \$	12 Months June 2012 \$
TOTAL REVENUE	2,193,921	1,801,071
NET REVENUE CENTRES SURPLUS	295,213	262,492
NET SERVICE CENTRES SURPLUS / (LOSS)	(208,695)	(134,666)
TOTAL (LOSS) / SURPLUS FOR THE PERIOD	86,518	127,826
REPRESENTED BY:		
REVENUE CENTRES		
Competition		
Income	875,787	310,591
Expenses	(751,626)	(236,497)
Competition Surplus	124,161	74,094
Flippa Ball		
Income	322,393	324,622
Expenses	(164,551)	(150,080)
Flippa Ball Surplus	157,842	174,542
Commercial Activities		
Income	66,130	60,917
Expenses	(52,920)	(47,061)
Commercial Surplus	13,210	13,856

The above statement must be read in conjunction with the Auditors' Report and the attached notes on pages 16 - 19.



### Financial Performance, continued

### For the Period Ended 30 June 2013

SERVICE CENTRES	12 Months June 2013 \$	12 Months June 2012 \$
Development		
Income	1,917	42,540
Expenses	(1,917)	(32,559)
Development Surplus / (Loss)	<u> </u>	9,980
High Performance Teams		
Income	655,704	841,122
Expenses	(686,724)	(788,447)
High Performance Surplus / (Loss)	(31,020)	52,675
Human Resources		
Income	144,430	100,580
Expenses	(377,389)	(339,959)
Human Resources Surplus / (Loss)	(232,960)	(239,379)
Administration		
Income	127,560	120,699
Expenses	(72,276)	(78,641)
Administration Surplus / (Loss)	55,285	42,058
NET SERVICE CENTRES SURPLUS / (LOSS)	(208,695)	(134,666)

The above statement must be read in conjunction with the Auditors' Report and the attached notes on pages 16 - 19.



# **Movements in Equity**

### For the Period Ended 30 June 2013

	Notes	12 Months June 2013 \$	12 Months June 2012 \$
Opening Accumulated Funds		262,231	134,405
Total (Loss) / Surplus for the period		86,517	127,826
Closing Accumulated Funds		348,748	262,231

The above statement must be read in conjunction with the Auditors' Report and the attached notes on pages 16 - 19.



# **Financial Position**

### For the Period Ended 30 June 2013

		Notes	June 2013 \$	June 2012 \$
<u>Assets</u>				
Current Assets				
Bank Accounts Operations		324,114		582,345
Bank Accounts Foundation	11	-		28,460
Bank Accounts HP	10	188,207		100,518
Bank Accounts Total			512,321	711,323
Stock on hand			15,000	12,578
Debtors Other		116,257	,,,,,,	85,693
Less: Doubtful Debt Provision		(1,593)		(2,740)
Net Debtors Other			114,664	82,953
GST Refund Due			20,468	-
Prepayments	5		383,430	59,842
Total Current Assets			1,045,883	866,696
Fixed Assets	7		10,188	12,171
Total Assets			1,056,071	878,867
<u>Liabilities</u>				
Current Liabilities				
Accrued Expenses			13,937	30,200
Creditors			118,248	97,141
Fees Received in Advance		6	525,345	320,375
GST Due			, -	15,152
Referees Fines Fund			8,492	2,842
Grants Received in Advance		4C	41,301	150,930
<b>Total Current Liabilities</b>			707,323	616,640
Total Liabilities			707,323	616,640
Total Net Assets			348,748	262,227

The above statement must be read in conjunction with the Auditors' Report and the attached notes on pages 16 - 19.

Accepted for and signed on behalf of New Zealand Water Polo Association

Keith Brodie

Dated: 16 August 2013

John Payne

Dated: 16 August 2013

### **Notes to the Financial Statements**

### For the Period Ended 30 June 2013

### 1. Statement of Accounting Policies

### A) i) Entity Reporting

New Zealand Water Polo Association Inc. is an Incorporated Society registered under the Incorporated Societies Act 1908 and a registered Charity under the Charities Act 2005. These financial statements have been prepared according to the New Zealand generally accepted accounting practice.

### ii) Adoption of International Financial Reporting Standards

In September 2007 the Accounting Standard Review Board (ASRB) decided that the mandatory adoption of NZ IFRS should be delayed for certain small entities. This decision was formally announced in ASRB Release 9 and will not be adopting NZ IFRS until the reporting requirements have been clarified.

The financial statements are prepared on a going concern basis.

### iii) Differential Reporting

New Zealand Water Polo Association Inc qualifies for differential reporting by virtue of the fact that it has no public accountability and the entity is not large in terms of the size criteria specified by the Framework for Differential Reporting.

The association has taken advantage of all differential reporting exemptions.

### **B)** Measurement Base

The measurement system adopted is that of historical cost.

### C) Specific Accounting Policies

The following specific accounting policies, which materially affect the measurement of financial results and financial position, have been adopted in the preparation of the financial statements.

### **Accounts Receivable**

Accounts receivable are stated at estimated realisable value after providing against debts where collection is doubtful.

### **Valuation of Inventories**

Inventories are stated at the lower of cost and net realisable value after making due allowance for damaged and obsolete stock.

### **Goods & Services Tax**

These financial statements have been prepared on a GST exclusive basis where all items in the Revenue Accounts have been recorded exclusive of GST as have Stock on Hand and Fixed Assets (used principally for business purposes) in the Statement of Financial Position inclusive of GST.

### **Fixed Assets**

Fixed assets are included at cost less accumulated Depreciation. Depreciation is calculated using the following rates:

Furniture 18% -50% D.V. Software & equipment 40% D.V. Water polo equipment 25 -67% D.V.

### **Revenue Recognition**

Grants and player fees are included in the Statement of Financial Performance as soon as they are receivable and the economic benefit benefits are expected to flow to the Incorporated Society. Grants and player fees received for a specific purpose are treated as income received in advance until used for that purpose.



### For the Period Ended 30 June 2013

### D) Changes in Accounting Policies

There have been no changes in Accounting Policies. All policies have been applied on bases consistent with those used in previous years.

### 2. Taxation

The association is not required to pay tax pursuant to section CB 4 (1) (h) of the Income Tax Act 1994.

### 3. Operating Surplus / (Loss)

After deducting the following:

	2013	2012
Bad and Doubtful Debts	1,593	2,740
Depreciation	3,056	5,295

In 2010 – 2013 the audit has been undertaken by KPMG on an honorary basis.

### 4. Grants and Sponsorship

### A) Income

Total revenue includes the following grants received during the year:

Donor Institution	2013	2012
Lion Foundation	-	45,000
Naultilus	-	3,000
NZ Community Trust	100,000	165,000
Pelorus Trust	3,000	2,000
Pub Charity	-	20,000
Southern Trust	6,608	32,000
The Trusts	11,442	19,000
Youth Town	-	5,082
ASB Community Trust	25,000	25,000
Sport New Zealand	100,000	99,550
Auckland City	-	15,000
Dragon Community	2,300	-
Four Winds Foundation	4000	-
Constellation Communities	3,876	-
Hygiene Systems	4,500	-
Benefitz	2,485	-
Harbour City Water Polo	261	-
Colliers International	261	-
Construction by Design	261	-
Richley Consulting	261	-
Marist Water Polo	261	-
Waikato Water Polo	261	-
McConnochie Family	261	-
National Mini Storage	5,000	-
Nine Blue	261	-
Panasonic	750	15,000
Blackstone Group	1,000	
Total	272,049	445,632



### For the Period Ended 30 June 2013

### B) Grant Revenue Recognised in Profit or Loss

	2013	2012
Competition	124,722	43,539
Flippa Ball	46,326	84,186
Development	1,199	36,240
High Performance	-	24,019
Human Resources	144,430	100,580
Administration	65,000	67,500
TOTAL	381,677	356,046

### C) Received in Advance

Grants received in year not yet spent:

	2013	2012
Auckland Council	-	15,000
ASB Community Trust	-	20,833
NZCT	-	33,597
Sport New Zealand	36,301	2,500
The Trusts	-	19,000
Lion Foundation	-	45,000
Panasonic	-	15,000
National Mini Storage	5,000	-
Total	41,301	150,930

### 5. Prepayments

Expenditure incurred during the current financial year, relating to the year ended 30 June 2014:

	2013	2012
Travel Insurance	2,174	3055
Pan Pacific Youth Water Polo Tournament	-	39,888
Men's High Performance	147,962	6,534
Women's High Performance	227,129	10,365
NZWP Representative – World Champs	6,165	
Total	383.430	59.842

### 6. Fees Received in Advance

Revenue relating to future periods but received during the current financial year:

	2013	2012
Men's High Performance	203,674	13,565
Women's High Performance	321,671	10,648
Pan Pacs Youth Water Polo Tournament	=	296,162
Total	525,345	320,375



### Notes to the Financial Statements, continued

### For the Period Ended 30 June 2013

### 7. Fixed Assets

30 June 2013	Cost	Depn for Year	Accum depn	Disposal	Net Book Value
Furniture	2,589	261	1,817	117	655
Software & Computers	33,501	1,679	29,194	1,787	2,520
Water Polo Equipment	20,562	1,233	9,903	3,646	7,013
•	56,562	3,056	40,914	5,550	10,188

30 June 2012	Cost	Depn for Year	Accum depn	Disposal	Net Book Value
Furniture	2,589	201	1,673	-	916
Software & Computers	31,679	1,789	27,515	-	4,164
Water Polo Equipment	15,762	3,305	8,670	-	7,092
	50,030	5,295	37,858	-	12,172

### 8. Capital Commitments

There were no capital expenditure commitments as at 30 June 2013. (2012: \$nil)

### 9. Contingent Liabilities

No contingent liabilities / assets are known to exist at balance date. (2012: \$nil)

### 10. High Performance

Commencing in 2010, High Performance has its own separate bank account. The directors have agreed that High Performance funds/income are restricted to the use for High Performance expenditure and may not be used for any expenditure that is not related to High Performance operations.

### 11. Related Party

New Zealand Water Polo Association Incorporated (NZWP Inc.) and the newly formed New Zealand Water polo Association Foundation are related as the NZWP Inc. Board has the power to appoint the Trustees to the Foundation. The trustees could also be three current or past members of the NZWP Inc. In the current financial year, surplus funds from NZWP Inc. have been transferred into the Foundation.

### 12. Subsequent Events

There were no subsequent events. (2012: nil)





# Independent auditor's report

### To the members of New Zealand Water Polo Association Inc.

### Report on the financial statements

We have audited the accompanying financial statements of New Zealand Water Polo Association Inc. ("the Incorporated Society") on pages 12 to 19. The financial statements comprise the statement of financial position as at 30 June 2013, the statements of financial performance and movements in equity for the year then ended, and a summary of significant accounting policies and other explanatory information.

### Management's responsibility for the financial statements

Management is responsible for the preparation of financial statements in accordance with generally accepted accounting practice in New Zealand that give a true and fair view of the matters to which they relate, and for such internal control as management determines is necessary to enable the preparation of financial statements that are free from material misstatement whether due to fraud or error.

### Auditor's responsibility

Our responsibility is to express an opinion on these financial statements based on our audit. We conducted our audit in accordance with International Standards on Auditing (New Zealand). Those standards require that we comply with ethical requirements and plan and perform the audit to obtain reasonable assurance about whether the financial statements are free from material misstatement.

An audit involves performing procedures to obtain audit evidence about the amounts and disclosures in the financial statements. The procedures selected depend on the auditor's judgement, including the assessment of the risks of material misstatement of the financial statements, whether due to fraud or error. In making those risk assessments, the auditor considers internal control relevant to the Incorporated Society's preparation of the financial statements that give a true and fair view of the matters to which they relate in order to design audit procedures that are appropriate in the circumstances, but not for the purpose of expressing an opinion on the effectiveness of the Incorporated Society's internal control. An audit also includes evaluating the appropriateness of accounting policies used and the reasonableness of accounting estimates, as well as evaluating the presentation of the financial statements.

We believe that the audit evidence we have obtained is sufficient and appropriate to provide a basis for our audit opinion.

Partners and employees of our firm may also deal with the Incorporated Society on normal terms within the ordinary course of trading activities of the business of the Incorporated Society. These matters have not impaired our independence as auditor of the Incorporated Society. The firm has no other relationship with, or interest in, the Incorporated Society.



### Opinion

In our opinion the financial statements on pages 12 to 19:

- comply with generally accepted accounting practice in New Zealand;
- give a true and fair view of the financial position of the Incorporated Society as at 30
   June 2013 and of its financial performance for the year then ended.

KPMLr

16 August 2013 Auckland

# **PARTICIPANT NUMBERS**

The Participant Number section is in the same format as last year and as with last year there are some interesting observations as follows:



24% increase of the total number of participants to 14,304

21% increase in Flippa Ball League players to 5,234

40% increase in Intermediate players to 3,343

### Going down

The number of Club players (not officials) has dropped by 240 players down to 1,790.

The number of U12 club players has dropped by 31%

The number of U14 club players has dropped by 12%

(the club numbers were up and down in different areas)



Over 5,000 coming into the sport at Flippa Ball level,

Over 3,000 in the two Intermediate School years

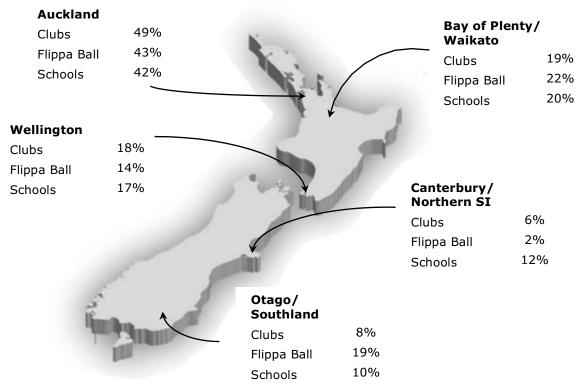
Over 3,000 in the 4 to 5 years of Secondary

Less than 300 players staying in the sport.



"How do the clubs best capitalize on the potential offered by increased numbers playing the sport around them in the younger grades?"

# **Distribution of Players by Area**



Continued

# **Players by Area & Activity**

		F/Ball League *1	F/Ball Activity	Inter- mediate	Secon- dary	Club *8	Social
	Far North *5		266				
	Hibiscus Coast	320		126	60	65	48
	North Harbour	2030	160			247	30
	Glenfield *7		500	308			40
	Marist					384	_
Auckland	Epsom *7	2140	2000	228			170
	East *7	1440	100	228			
	Howick Pakuranga *7	100					
	Waitakere	380	300	273		254	260
	Mountfort Park			200		114	70
	College Sport				1320		
	Total	6410	3326	1363	1380	1064	618
Pay of	Hamilton/Waikato	230	40	286	330	156	45
Bay of Plenty/	Tauranga	600		260	160	157	
Waikato	Rotorua	600		75	200	87	
Walkato	Total	1430	40	621	690	400	45
	6 7	Т		T		1	
	Blenheim *6 *7	90		83	79		
Canterbury/	QEII					34	
Northern SI	Wharenui			200		76	
	Canterbury Centre			380	234	440	72
	Total	90	0	463	313	110	72
	Queenstown * <sup>6</sup>						50
	Otago	880		140	209	64	116
Otago/	Southland	564		182	100	105	110
Southland	Southland	304		102	100	103	
	Total	1444	0	322	309	169	166
		Т		T		1	
	Harbour City		320			111	
	Hutt	280		180	140	170	
	Maranui					82	
Wellington	Manawatu		•	In Rec	ess	1	
	Palmerston North BHS					32	
	Wellington CC *7	360					
	Wellington Centre			360	440		
	Total	640	320	540	580	395	0
	TOTALS	10014	3686	2200	3272	2120	001
	IUIALS	10014	3000	3309	32/2	2138	901
	ADJUSTED TOTALS	5234* <sup>2</sup>	1006* <sup>9</sup>	3309	3272	738* <sup>3</sup>	676* <sup>4</sup>
	ADJUGILD TOTALS	J257			J-/ L	, 55	0,0

### **GRAND TOTAL OF PLAYERS** 14,235

### Notes:

- \*1 This column represents the approximate numbers of players in each term for each league. So some players will be counted multiple times.
- \*2 This is the best estimation of the number of Flippa Ball players being the Term 4 players for multi term leagues plus other single term leagues.

Continued

### Participant Numbers, continued

### Notes, continued

- \*3 Total Club members less U12, U14 & U16 players assuming that these age group players also play in schools competitions and are included in the those totals.
- \*4 Total Social less 25% being the approximate number of players that cross over from Club.
- \*5 Flippa Ball activities delivered as water safety and learn to swim initiatives.
- \*6 Areas where clubs are developing.
- \*7 Water Polo/Flippa Ball activities delivered by a non-affiliated group i.e. not a club or centre.
- \*8 Club numbers include officials.
- \*9 Instances of Flippa Ball activities that do not have any involvement in Leagues.

### **Player Movements**

Following are the 2012/13 numbers compared to last year's numbers.

	2013	2012	Increase/decrease	2011
Flippa Ball Leagues	5234	4311	21% * <sup>1</sup>	3930
Club U12	375	544	-31% <b>*</b> <sup>2</sup>	348
Club U14	567	647	-12% <b>*²</b>	617
Club U16	458	463	-1%	458
Club U18	123	207	-41% * <sup>3</sup>	278
Club U20	145	46	215% * <sup>3</sup>	92
Club Senior	122	123	-1%	205
Club Officials	360	343	5%	118
Intermediate	3309	2401	39% * <sup>4</sup>	2479
Secondary School	3272	3125	4%	2706

### **Notes:**

- \*1 Flippa Ball growth has come from Auckland and Otago/Southland.
- \*2 It is interesting to note that the two biggest growth areas are in the Flippa Ball and the Intermediate Schools group yet we do not see a corresponding increase in the clubs.
- \*3 Reporting on the U18 and U20 age groupings is grey because they have been changed to the U19 age group and the request for reporting numbers was not clear. The total numbers are approximately the same.
- \*4 Every area, apart from Christchurch, has increased participation in Intermediate school water polo.

# **INTERNATIONAL RESULTS**

# **Women's International Results**

### **Senior Women**

### FINA World League, Auckland, 2013

Game	Date	Versus	Results		
1	9 May	Japan	NZL 12	JPN 11	
2	10 May	China	NZL 7	CHN 16	
3	11 May	Australia	NZL 5	AUS 10	
4	12 May	Japan	NZL 13	JPN 8	
5	13 May	China	NZL 7	CHN 14	
6	14 May	Australia	NZL 7	AUS 15	

### **Junior Women**

### Pan Pacific Youth Water Polo Festival, Auckland, 2012

Game	Date	Versus	Result	s
1	29 Jun	Harbour City Hawks	NZL 14	Harbour City 2
2	30 Jun	North Harbour	NZL 7	North Harbour 8
3	30 Jun	Waikato	NZL 25	Waikato 7
4	1 Jul	AUS Green	NZL 14	AUS Green 4
5	2 Jul	Canberra Academy	NZL 14	Canberra 7

### **Junior Women**

### 2013 Australian U20 State Championships, Sydney, Australia 2013

Game	Date	Versus	Result	ts
1	22 Jan	Victoria	NZL 15	Vic 9
2	22 Jan	NSW Waratahs	NZL 13	<b>NSW Waratahs 8</b>
3	23 Jan	Queensland	NZL9	QNLD 14
4	24 Jan	NSW Blues	NZL 10	NSW Blues 13
5	25 Jan	Western Australia	NZL 8	WA 9
6	25 Jan	South Australia	NZL 12	SA 8

### **Youth Women**

### Southern Cross Cup, Auckland, 2012

Game	Date	Versus	Result	ts
1	24 Nov	USA	NZL 10	USA 13
2	25 Nov	Canada	NZL 11	CAN 13
3	25 Nov	NZL A	NZL 11	NZ A 12
4	26 Nov	Canada	NZL 12	CAN 14
5	27 Nov	NZL A	NZL 8	NZL A 10

Continued

### Women's International Results, continued

### **Youth Women**

### FINA Youth World Champs, Perth, Australia 2012

Game	Date	Versus	Result	ts	
1	3 Dec	Brazil	NZL 8	BRA 13	
2	4 Dec	Canada	NZL 11	<b>CAN 15</b>	
3	6 Dec	Czech Republic	NZL 18	CZE 6	
4	7 Dec	USA	NZL 13	USA 15	
5	8 Dec	Brazil	NZL 11	BRA 10	
6	9 Dec	Canada	NZL 10	<b>CAN 11</b>	

### **Schoolgirls**

### Trans-Tasman Series, Auckland, 2012

Game	Date	Versus	Resul	ts	
1	18 Dec	Australia	NZL 8	AUS 10	
2	20 Dec	Australia	NZL 9	AUS 15	
3	21 Dec	Australia	NZL 9	AUS 9	

### **Under 16 Girls**

### Tran Tasman Challenge, Auckland, 2012

Game	Date	Versus	Result	:s	
1	26 June	Queensland Maroon	NZL 9	QSLD 4	
2	27 June	Queensland Maroon	NZL 9	QSLD 9	
3	28 June	Queensland Maroon	NZL 12	QSLD 9	

### **Under 15 Girls**

### Trans-Tasman U15 Shield Series, Auckland, 2012

Game	Date	Versus	Result	s
1	6 July	NSWCHS*	NZL 14	NSWCHS 7
2	6 July	NSWCHS	NZL 16	NSWCHS 8
3	7 July	NSWCHS	NZL 12	NSWCHS 4

<sup>\*</sup>New South Wales Combined High School

### **Under 15 Girls**

### Pan Pacific Youth Water Polo Festival, Auckland, 2012

Game	Date	Versus	Result	s
1	30 Jun	Waitakere Teal	NZL 17	Waitakere 0
2	1 Jul	Marist Blue	NZL 21	Marist 2
3	2 Jul	NSW Blue	NZL 5	NSW Blue 7
4	2 Jul	Tauranga	NZL 8	Tauranga 2
5	3 Jul	Canberra Academy	NZL 15	Canberra 2
6	4 Jul	Marist Red	NZL 9	Marist Red 8
7	4 Jul	North Harbour	NZL 1	North Harbour 4
8	4 Jul	Harbour City Black	NZL 3	Harbour City 4

### **Men's International Results**

### **Senior Men**

### FINA World League, Auckland, 2013

Game	Date	Versus	Resul	ts
1	10 May	Japan	NZL 12	JPN 17
2	11 May	China	NZL 6	CHN 15
3	13 May	Japan	NZL 6	JPN 16
4	14 May	China	NZL 7	CHN 14

### **Junior Men**

### Australian Born 93 State Championships, Sydney, Australia 2013

Game	Date	Versus	Results	5
1	22 Jan	Queensland	NZL 11	QLD 9
2	22 Jan	NSW Blue	NZL 4	NSW 14
3	23 Jan	Victoria	NZL 3	VIC 12
4	23 Jan	Waratahs	NZL 12	Waratahs 11
5	24 Jan	ACT	NZL 9	ACT 8
6	25 Jan	Western Australia	NZL 6	West AUS 19
7	25 Jan	South Australia	NZL 12	South AUS 9
8	26 Jan	South Australia	NZL 9	South AUS 8

### **Youth Men**

### Under 16 Trans-Tasman Boys Challenge Cup, Auckland, 2012

Game	Date	Versus	Results	
1	26 June	Queensland	NZL 10	QLSD 4
2	27 June	Queensland	NZL 9	QLSD 3
3	28 June	Queensland	NZL 11	QLSD 6

### **Youth Men**

### Born 94 versus NSW Born 94 Series, Auckland, 2012

Game	Date	Versus	Resul	ts	
1	12 July	New South Wales	NZL 12	NSW 10	
2	13 July	New South Wales	NZL 10	NSW 12	
3	14 July	New South Wales	NZL 13	NSW 10	

### **Youth Men**

### FINA Youth World Champs, Perth, Australia, 2012

Game	Date	Versus	Res	sults	
1	2 Dec	Columbia	NZL 11	COL 10	
2	3 Dec	Croatia	NZL 4	CRO 17	
3	4 Dec	Australia	NZL 6	AUS 10	
4	5 Dec	South Africa	NZL 14	RSA 6	
5	6 Dec	Romania	NZL 4	ROU 5	
6	7 Dec	Canada	NZL 14	CAN 11	
7	8 Dec	Brazil	NZL 9	BRA 12	

Continued

### Men's International Results, continued

### **Schoolboys**

### Trans-Tasman Series, Auckland, 2012

Game	Date	Versus	Result	s	
1	18 Dec	Australia	NZL 6	AUS 12	
2	19 Dec	Australia	NZL 5	AUS 9	
3	20 Dec	Australia	NZL 10	AUS 2	

### **U15 Boys**

### Pan Pacific Youth Water Polo Festival, Auckland, 2012

Game	Date	Versus	Result	ts
1	30 Jun	Canberra	NZL 9	Canberra 4
2	30 Jun	Rotorua	NZL 28	Rotorua 0
3	1 Jul	QLSD White	NZL 8	QLSD White 8
4	1 Jul	North Harbour B	NZL 19	North Harbour B 4
5	2 Jul	CDM Blue	NZL 4	CDM Blue 7
6	3 Jul	Marist Blue	NZL 10	Marist Blue 2
7	4 Jul	CDM Blue	NZL 4	CDM 6

### **U15 Boys**

### Trans-Tasman U15 Shield Series, Auckland 2012

Game	Date	Versus	Result	ts
1	5 Jul	NSWCHS*	NZL 10	NSWCHS 3
2	5 Jul	NSWCHS*	NZL 6	NSWCHS 8
3	6 Jul	NSWCHS	NZL 14	NSWCHS 6

# 12th Panasonic Pan Pacific Youth Water Polo Festival

29<sup>th</sup> June – 10<sup>th</sup> July 2012

-			
		<b>1</b> <sup>st</sup>	North Harbour A (NZL)
		2 <sup>nd</sup>	Tauranga A (NZL)
	Under 14 Girls	3 <sup>rd</sup>	Melville (AUS)
		4 <sup>th</sup>	Marist Red (NZL)
Chifley Suites		MVP	Liana Dance – North Harbour A
Chilley Suites		1 <sup>st</sup>	Marist Red (NZL)
		2 <sup>nd</sup>	Waitakere Gold (NZ)
	Under 14 Boys	3 <sup>rd</sup>	Tauranga (NZL)
		4 <sup>th</sup>	North Harbour A (NZL)
		MVP	Scott Roche-Dick - Marist
		1 <sup>st</sup>	NSW Blue (AUS)
		2 <sup>nd</sup>	North Harbour (NZL)
	Under 16 Girls	3 <sup>rd</sup>	Harbour City Black (NZL)
		4 <sup>th</sup>	New Zealand U15 (NZL)
Hygiene Systems		MVP	Sarah McGowan - NSW Blue
riygiene Systems		1 <sup>st</sup>	NSW Blue (AUS)
		2 <sup>nd</sup>	NSW Country (AUS)
	Under 16 Boys	3 <sup>rd</sup>	Tauranga (NZL)
		4 <sup>th</sup>	North Harbour A (NZL)
		MVP	Nicholas Dempsey – NSW Country
		1 <sup>st</sup>	North Harbour Earcon Acoustics (NZL)
		2 <sup>nd</sup>	Australia Gold (AUS)
	Under 18 Girls	3 <sup>rd</sup>	NSW Blue (AUS)
		4 <sup>th</sup>	Australia Green (AUS)
Panasonic		MVP	Chelsea Geary – North Harbour
Panasonic		1 <sup>st</sup>	CDM Polo (USA)
		2 <sup>nd</sup>	NSW Blues (AUS)
	Under 18 Boys	3 <sup>rd</sup>	NSW Waratahs (AUS)
		4 <sup>th</sup>	Marist Red (NZL)
		MVP	Reid Chase – CDM Polo
		1 <sup>st</sup>	North Harbour (NZL)
		2 <sup>nd</sup>	Marist (NZL)
Down of its	<b>Under 20 Women</b>	3 <sup>rd</sup>	Australia Gold (AUS)
		4 <sup>th</sup>	New Zealand U8 (NZL)
		MVP	Danielle Lewis - Marist
Benefitz		1 <sup>st</sup>	FRANZ Combined (NZL, AUS, FRA)
		2 <sup>nd</sup>	Waitakere (NZL)
	Under 20 Men	3 <sup>rd</sup>	Marist (NZL)
		4 <sup>th</sup>	North Harbour (NZL)
		MVP	Jamie Ogilvie-Lee - FRANZ
			13 0 g 100 110 114L

# **NATIONAL RESULTS**

# National Men's & Women's League

### **Preliminary Round**

### 9<sup>th</sup> Feb - 30<sup>th</sup> April 2013

	Men		Women
1 <sup>st</sup>	Marist Magic	1 <sup>st</sup>	North Harbour Earcon
2 <sup>nd</sup>	Hutt Heat	2 <sup>nd</sup>	Marist
3 <sup>rd</sup>	North Harbour	3 <sup>rd</sup>	Waitakere
4 <sup>th</sup>	Harbour City Hawks	4 <sup>th</sup>	Harbour City Maranui Combined
5 <sup>th</sup>	Waitakere	5 <sup>th</sup>	Hutt Heat
		6 <sup>th</sup>	North Harbour

### **Finals Weekend**

# Auckland, 1<sup>st</sup> - 5<sup>th</sup> May 2013

	Men		Women
1 <sup>st</sup>	Marist Magic	1 <sup>st</sup>	North Harbour Earcon
2 <sup>nd</sup>	North Harbour	2 <sup>nd</sup>	Marist
3 <sup>rd</sup>	Harbour City Hawks	3 <sup>rd</sup>	Harbour City Maranui Combined
4 <sup>th</sup>	Hutt Heat	4 <sup>th</sup>	Waitakere
MVP	Eamon Lui	MVP	Jasmine Myles

# **Under 20 National Championships**

### Auckland, 2012

Final Placings of NZ Club Teams played within the Pan Pacific Youth Water Polo Festival

	29 June – 3 July		29 June – 3 July
	Men		Women
1 <sup>st</sup>	Waitakere	1 <sup>st</sup>	North Harbour
2 <sup>nd</sup>	Marist	2 <sup>nd</sup>	Marist
3 <sup>rd</sup>	North Harbour	3 <sup>rd</sup>	Harbour City
4 <sup>th</sup>	Hutt	4 <sup>th</sup>	Hutt
		5 <sup>th</sup>	Waitakere
		6 <sup>th</sup>	Waikato
MVP	N/A	MVP	Danielle Lewis – Marist

# **Under 18 National Championships**

		Auck	land, 2012	
	10 <sup>th</sup> – 13 <sup>th</sup> Octobe	er		10 <sup>th</sup> – 13 <sup>th</sup> October
	Men			Women
1 <sup>st</sup>	North Harbour A		1 <sup>st</sup>	North Harbour A
2 <sup>nd</sup>	Marist		2 <sup>nd</sup>	Marist
3 <sup>rd</sup>	Tauranga		3 <sup>rd</sup>	Waitakere
4 <sup>th</sup>	Hutt		4 <sup>th</sup>	Harbour City
5 <sup>th</sup>	North Harbour B		5 <sup>th</sup>	Mountfort Park
6 <sup>th</sup>	Waitakere		6 <sup>th</sup>	Waikato
7 <sup>th</sup>	НСМО		7 <sup>th</sup>	North Harbour B
8 <sup>th</sup>	Waikato			
MVP	Thomas Kingsmill – Harbour	North	MVP	Rebecca Parkes – North Harbour
OP	Matt Lewis - Marist		OP	Ricci Ferigo – Marist
OP	Owen Chambers -	North	OP	Courtney Miller - Waikato
	Harbour			·
OP	Rory McJorrow - Hutt		OP	Miranda Chase - Waitakere
	•		OP	Abbey Cartmell - Harbour City
				•

# **Under 16 National Championships**

# **Division 1 National Championships**

Invercargi	ill,	20	12
------------	------	----	----

30 <sup>th</sup> September – 3 <sup>rd</sup> October		3 <sup>rd</sup> – 6 <sup>th</sup> October
Boys		Girls
Marist Red	1 <sup>st</sup>	North Harbour
North Harbour	2 <sup>nd</sup>	Marist Red
Tauranga	3 <sup>rd</sup>	Harbour City
Harbour City	4 <sup>th</sup>	Mountfort Park
Hutt	5 <sup>th</sup>	Waikato
Marist Blue	6 <sup>th</sup>	Hutt
Wharenui	7 <sup>th</sup>	Marist Blue
Otago	8 <sup>th</sup>	Wharenui
Southland	9 <sup>th</sup>	Southland
	10 <sup>th</sup>	QEII
Denzel Niuelua – Marist	MVP	Katie McKenty – North Harbour
Cameron Hayes - Tauranga	OP	Sarah Doyle – North Harbour
Anton Sunde – North Harbour	OP	Rebecca Dreadon - Marist
Callum Lane – Marist	OP	Ella Brown – Harbour City
Tamiti Harris – North Harbour	OP	Abbey Cartmell - Harbour City
	Marist Red North Harbour Tauranga Harbour City Hutt Marist Blue Wharenui Otago Southland  Denzel Niuelua – Marist Cameron Hayes - Tauranga Anton Sunde – North Harbour Callum Lane – Marist	Marist Red North Harbour Tauranga Harbour City Hutt Marist Blue Wharenui Otago Southland  Denzel Niuelua – Marist Cameron Hayes - Tauranga Anton Sunde – North Harbour Cope Callum Lane – Marist  Otation  MYP Cameron Hayes – Tauranga OP Callum Lane – Marist OP

# **Division 2 National Championships**

### Rotorua, 2012

	NO.	torua, zoiz	
	4 <sup>th</sup> – 7 <sup>th</sup> October		4 <sup>th</sup> – 7 <sup>th</sup> October
	Boys		Girls
1 <sup>st</sup>	Waitakere Gold	1 <sup>st</sup>	Rotorua
2 <sup>nd</sup>	North Harbour B	2 <sup>nd</sup>	North Harbour B
3 <sup>rd</sup>	Palmerston North BHS	3 <sup>rd</sup>	Tauranga
4 <sup>th</sup>	Mountfort Park	4 <sup>th</sup>	Waitakere Gold
5 <sup>th=</sup>	Marist Black	5 <sup>th</sup>	North Harbour C
5 <sup>th=</sup>	Tauranga	6 <sup>th</sup>	Waitakere Teal
7 <sup>th</sup>	Marist White	7 <sup>th</sup>	Central Sharks
8 <sup>th</sup>	Waitakere Teal	8 <sup>th</sup>	Hutt
9 <sup>th</sup>	Rotorua		
10 <sup>th</sup>	Hutt		
MVP	Matthew Dwyer - Waitakere	MVP	Rosie Setephano - Rotorua
OP	Nathan McHugh - PNBHS	OP	Stacey Landry – North Harbour
OP	Scott Roche-Dick - Marist	OP	Carys Finlayson - Waitakere
OP	Joshua Millar – North Harbour	OP	Grace Eglinton - Tauranga
OP	Eric Munro - Waitakere	OP	Samantha Sheldrake – North Harbour

# **Under 14 National Championships**

### **Division 1 National Championships**

		Wellington, 2012	
	13 <sup>th</sup> – 16 <sup>th</sup> December		13 <sup>th</sup> – 16 <sup>th</sup> December
	Boys		Girls
1 <sup>st</sup>	Waitakere Gold	1 <sup>st</sup>	North Harbour A
2 <sup>nd</sup>	North Harbour A	2 <sup>nd</sup>	Tauranga
3 <sup>rd</sup>	Tauranga	3 <sup>rd</sup>	Marist Red
4 <sup>th</sup>	Marist Red	4 <sup>th</sup>	Waitakere Gold
5 <sup>th</sup>	Maranui	5 <sup>th</sup>	Marist Blue
6 <sup>th</sup>	Marist Blue	6 <sup>th</sup>	Waikato
7 <sup>th</sup>	Waikato	7 <sup>th</sup>	Mountfort Park
8 <sup>th</sup>	Waitakere Teal	8 <sup>th</sup>	North Harbour B
9 <sup>th</sup>	Harbour City	9 <sup>th</sup>	Harbour City
10 <sup>th</sup>	Hutt	<b>10</b> <sup>th</sup>	Maranui
11 <sup>th</sup>	North Harbour B	<b>11</b> <sup>th</sup>	Hutt
12 <sup>th</sup>	QEII		
13 <sup>th</sup>	Palmerston North BHS		
14 <sup>th</sup>	Wharenui		
MVP	Jack Dymond - Waitakere	MVP	Liana Dance – North Harbour
OP	Cayne Dew - Tauranga	ОР	Antonia Young- North Harbour
OP	Richard Sneddon - Tauranga	OP	Alisha Winstanley -Tauranga
OP	Logan Hohaia – North Harbour		Malia Josephson – Tauranga

### **Division 2 National Championships**

Theo Kathagen – Mountfort Park

1<sup>st</sup>

2<sup>nd</sup>

3<sup>rd</sup>

4<sup>th</sup>

5<sup>th</sup>

6<sup>th</sup>

7<sup>th</sup>

8<sup>th</sup>

MVP

OP

OP

OP

### Mt Maunganui, 2012 13th - 16th December 13<sup>th</sup> - 16<sup>th</sup> December Girls **Boys** Rotorua Rotorua North Harbour C 2<sup>nd</sup> North Harbour C 3<sup>rd</sup> Mountfort Park Tauranga B 4<sup>th</sup> Otago Otago 5<sup>th</sup> Marist White Marist White 6<sup>th</sup> Tauranga C Tauranga B 7<sup>th</sup> Waitakere Aqua Waitakere Teal 8<sup>th</sup> Marist Black Marist Black 9<sup>th</sup> Waitakere Aqua MVP Duncan Nixon - Rotorua Aimee Cogger - Rotorua Seb van Harselaar - Otago OP Tahlia Rawle – North Harbour Donovan Clemow - North Brooke Stevens - Rotorua OP Harbour

Charlotte Worth - Marist

# **New Zealand Secondary Schools**

# **Premier Championships**

	Welli	ngton 2013	
	21 <sup>st</sup> – 24 <sup>th</sup> April		26 <sup>th</sup> – 29 <sup>th</sup> April
	Boys		Girls
1 <sup>st</sup>	Sacred Heart College	1 <sup>st</sup>	Rangitoto College
2 <sup>nd</sup>	Westlake Boys' High School	2 <sup>nd</sup>	Diocesan School for Girls
3 <sup>rd</sup>	Auckland Grammar School	3 <sup>rd</sup>	Wellington East Girls' College
4 <sup>th</sup>	Rangitoto College	4 <sup>th</sup>	Westlake Girls' High School
5 <sup>th=</sup>	Tauranga Boys' College	5 <sup>th</sup>	St Cuthbert's College
5 <sup>th=</sup>	Hamilton Boys' High School	6 <sup>th</sup>	Baradene college
7 <sup>th</sup>	St Bernard's College	7 <sup>th</sup>	Mt Maunganui College
8 <sup>th</sup>	Palmerston North BHS	8 <sup>th</sup>	Kristin School
9 <sup>th</sup>	Kristin College	9 <sup>th</sup>	Epsom Girls' Grammar School
10 <sup>th</sup>	King's College	10 <sup>th</sup>	St Oran's College
11 <sup>th</sup>	Scots/Rongotai Combined	11 <sup>th</sup>	Queen Margaret College
12 <sup>th</sup>	Mt Albert Grammar School	12 <sup>th</sup>	Southland Girls' High School
13 <sup>th</sup>	St Patrick's College		
14 <sup>th</sup>	St Kentigern College		
MVP	Denzel Niuelua – Sacred Heart	MVP	Ema Carevic – Rangitoto
	College		College
OP	Mitchell Goff - Westlake BHS	OP	Annabel Harman – Diocesan
			School for Girls
OP	Ben Casey - Sacred Heart	OP	Selina Duggan – Wellington East
	College		Girls' College
OP	Kahn Anderson – Westlake BHS	OP	Taylor Sheehan – Rangitoto
			College

### National Results - NZ Secondary Schools, continued

# **Division 2 Northern Zone Championships**

### Hamilton 2013

	H	amilton 2013	
	26 <sup>th</sup> – 29 <sup>th</sup> April		29 <sup>th</sup> April – 2 <sup>nd</sup> May
	Boys		Girls
1 <sup>st</sup>	St Peter's College	1 <sup>st</sup>	John Paul College
2 <sup>nd</sup>	Aquinas College	2 <sup>nd</sup>	Carmel College
3 <sup>rd</sup>	Takapuna Grammar school	3 <sup>rd</sup>	Mt Albert Grammar School
4 <sup>th</sup>	Long Bay College	4 <sup>th</sup>	St Mary's College
5 <sup>th</sup>	John Paul College	5 <sup>th</sup>	Tauranga Girls' College
6 <sup>th</sup>	Mt Maunganui College	6 <sup>th</sup>	St Kentigern College
7 <sup>th</sup>	St Patrick's College	7 <sup>th</sup>	Waikato Diocesan School for Girls
8 <sup>th</sup>	Mt Albert Grammar School	8 <sup>th</sup>	Western Springs College
9 <sup>th</sup>	Glendowie College	9 <sup>th</sup>	Hamilton Girls' High School
10 <sup>th</sup>	Cambridge High School	<b>10</b> <sup>th</sup>	Sacred Heart Girls' College A (HAM)
11 <sup>th</sup>	Hillcrest College	11 <sup>th</sup>	Rotorua Lakes High School
12 <sup>th</sup>	Rotorua Lakes High School	12 <sup>th</sup>	Sacred Heart Girls' College A (HAM)
13 <sup>th</sup>	Mt Roskill Grammar School		
MVP	Cooper Stewart – St Peter's	MVP	Ana Smitt – John Paul College
	College		
OP	Cayne Dew – Aquinas College	OP	Rosaline Setephano – John Paul
			College
OP	Ethan Barnaby – Long Bay	OP	Roana Patterson – Mt Albert
	College		Grammar School
OP	Patrick Low – Aquinas college	OP	Samantha Sheldrake – Carmel
			College

# **Division 2 Southern Zone Championships**

### Invercargill 2013

	17 <sup>th</sup> - 20 <sup>th</sup> March	<b>J</b>	17 <sup>th</sup> – 20 <sup>th</sup> March
	Boys		Girls
1 <sup>st</sup>	Christchurch Boys' High School	1 <sup>st</sup>	Southland Girls' High School
2 <sup>nd</sup>	James Hargest College	2 <sup>nd</sup>	St Hilda's Collgiate school
3 <sup>rd</sup>	Southland Boys' High School	3 <sup>rd</sup>	Columba College
4 <sup>th</sup>	Burnside High School	4 <sup>th</sup>	Burnside High School
5 <sup>th</sup>	John McGlaeshan College	5 <sup>th</sup>	Christchurch Girls' High School
		6 <sup>th</sup>	Rangi Ruru Girls' School
		7 <sup>th=</sup>	St Margaret's College
		7 <sup>th=</sup>	James Hargest College

### **OBITUARIES**

It is with sadness that New Zealand Water Polo notes the passing of, Life Member Jaap de Haan, Service Award Holder Trish Cox and Graeme Small.

### Jaap de Haan

Jaap was a big man with a big heart and a big personality. He came to NZ in 1956 but didn't referee straight away.

Jaap as a goalie was an impressive sight. He dominated the area around the goalmouth and only the quickest and most accurate shots passed his usually safe hands. His crouch in the water, head forward and back up, often made it appear that he would be slow to rise but this in fact was his greatest strength. A sudden straightening of the body and he had the whole goal covered. Murray McGirr tells of approaching Jaap with the ball in hand ready to score: 'I was suddenly so terrified by this bulk ahead of me that I dropped the ball and froze, totally bewildered'.

Not only did Jaap quickly become a feature in NZ water polo. In Christchurch he was universally recognised as the owner/manager of the Centaurus Ice Rink. Almost all kids went ice skating at some stage and the Big Man controlling the entrance and the ice was someone not to be crossed. Jaap was also passionate about volleyball and was well known as a top referee in that sport.

In 1963 Jaap became NZ's first internationally graded water polo referee and it was so significant at the time that he was interviewed on a Christchurch television sports programme. His poolside style was very direct, easily understood by players and spectators and, perhaps above all else, flamboyant and entertaining. During a period when huge crowds came to water polo matches, often to see fights and expulsions, Jaap had few issues with being the sole controller.

Jaap also served in a myriad of other positions to the benefit of water polo. He was Secretary of the Canterbury and NZ Water Polo Boards and the NZ Referees' Association, a selector for Canterbury and NZ, a coach, a team manager, a tour and tournament organiser, a mentor and a friend to many water polo enthusiasts. He thoroughly deserved his Life Membership of NZWP. Jaap will be missed.

### **Trish Cox**

After a two year battle with cancer Trish Cox passed away on Sunday 12 August 2012 with her family by her side.

Trish has been very involved with the Women's High Performance Programme for the past 10 years acting as Team Manager on a number of occasions and more recently has been in charge of the supply of uniforms to all our female players.

Trish was a member of Marist Auckland Club Committee during the 1990's and early 2000's.

Trish was also awarded a Service Award from NZ Water Polo in 2011.

Trish set an example that will continue to be an inspiration to us all.

NZ Water Polo would like to extend its deepest sympathy to Trish's daughters Stephanie, Emily, Kathryn and extended family. Our hearts go out to them in their time of sorrow.

Trish will be greatly missed.

### **Graeme Small**

Graeme passed away on 25 May 2013 after a battle with cancer.

He was a great supporter of Water Polo, and the Waitakere club in particular. Graeme and Penny's two boys Richard & Matt played for Auckland Grammar School and Waitakere and Richard also played for Marist. Both have represented New Zealand in the men's team.

He managed teams at Junior College and Waitakere, offered support and was generally there to help whenever it was needed. His happy demeanour around the poolside will be sorely missed.

NZ Water Polo's sympathies go out to the family.







The AUT Millennium Centre
17 Antares Place
Mairangi Bay
Auckland 0632
P O Box 302 – 145
North Harbour
Auckland 0627